

(Belonging to Virudhunagar Hindu Nadars)
An Autonomous Institution Affiliated to Madurai Kamaraj University, Madurai
Re-accredited with 'A' Grade (3rd Cycle) by NAAC

VIRUDHUNAGAR - 626 001

OUTCOME BASED EDUCATION WITH CHOICE BASED CREDIT SYSTEM REGULATIONS AND SYLLABUS

(with effect from Academic Year 2023 - 2024)

V.V.Vanniaperumal College for Women, Virudhunagar, established in 1962, offers 13 UG Programmes (Aided), 14 UG Programmes (SF), 13 PG Programmes and 6 Ph.D. Programmes. The curricula for all these Programmes, except Ph.D. Programmes, have been framed as per the guidelines given by the University Grants Commission (UGC) & Tamil Nadu State Council for Higher Education (TANSCHE) under Choice Based Credit System (CBCS) and the guidelines for Outcome Based Education (OBE).

The Departments of Commerce, English, History, Mathematics, Biochemistry and Tamil upgraded as Research Centres offer Ph.D. Programmes as per the norms and regulations of Madurai Kamaraj University, Madurai and do not come under the purview of CBCS.

A. CHOICE BASED CREDIT SYSTEM (CBCS)

The CBCS provides an opportunity for the students to choose Courses from the prescribed Courses. The CBCS is followed as per the guidelines formulated by the UGC. The performance of students is evaluated based on the uniform grading system. Computation of the Cumulative Grade Point Average (CGPA) is made to ensure uniformity in evaluation system.

List of Programmes in which CBCS/Elective Course System is implemented

UG PROGRAMMES

Arts & Humanities : History (E.M. & T.M.), English, Tamil

1

Physical & Life : Mathematics, Zoology, Chemistry, Physics,

Sciences Biochemistry, Home Science - Nutrition and Dietetics,

Costume Design and Fashion, Microbiology, Biotechnology, Computer Science, Information

Technology, Computer Applications and Computer

Applications - Graphic Design

Commerce & : Commerce (Computer Applications),

Management Commerce (Professional Accounting),

Business Administration

PG PROGRAMMES

Arts & Humanities : History, English, Tamil

Physical & Life Sciences : Mathematics, Physics, Chemistry, Zoology, Biochemistry,

Home Science - Nutrition and Dietetics, Computer

Science, and Computer Applications (MCA) *

Commerce & Management : Commerce, Business Administration (MBA) *

* AICTE approved Programmes

OUTLINE OF CHOICE BASED CREDIT SYSTEM - UG

1. Core Courses

- 2. Discipline Specific Elective Courses (DSEC)
- 3. Elective Courses
- 4. Skill Enhancement Courses (SEC)
- 5. Non Major Elective Courses (NMEC)
- 6. Ability Enhancement Compulsory Courses (AECC)
- 7. Generic Elective Courses (GEC)
- 8. Self Study Courses
- 9. Extra Credit Courses (Self Study Courses) (Optional)

List of Non Major Elective Courses (NME) (2023-2024 onwards)

UG PROGRAMMES

Name of the Course	Course Code	Semester	Department
Introduction to Tourism	23UHIN11	I	History(EM)
Indian Constitution	23UHIN21	II	History(EM)
சுற்றுலா ஓர் அறிமுகம்	23UHIN11	I	History (TM)
இந்திய அரசியலமைப்பு	23UHIN21	II	History(TM)
Popular Literature and Culture	23UENN11	I	English
English for Professions	23UENN21	II	
பேச்சுக்கலைத்திறன்	23UTAN11	I	Tamil
பயன்முறைத் தமிழ்	23UTAN21	II	
Practical Banking	23UCON11	I	Commerce (Aided)
Basic Accounting Principles	23UCON22	II	
Financial Literacy-I	23UCON12	I	Commerce (SF)
Financial Literacy -II	23UCON21	II	
Self-Employment and Startup Business	23UCCN11	I	Commerce CA (SF)

Fundamentals of Marketing	23UCCN21	II	
Women Protection Laws	23UCPN11	I	Commerce (Professional
Basic Labour Laws	23UCPN21	II	Accounting)
Basics of Event Management	23UBAN11	I	Business Administration
Business Management	23UBAN21	II	
Quantitative Aptitude I	23UMTN11	I	Mathematics
Quantitative Aptitude II	23UMTN21	II	
Physics for Everyday life -I	23UPHN11	I	Physics
Physics for Everyday life -II	23UPHN21	II	
Food Chemistry	23UCHN11	I	Chemistry
Drugs and Natural Products	23UCHN21	II	
Ornamental fish farming and Management	23UZYN11	I	Zoology
Biocomposting for Entrepreneurship	23UZYN21	II	
Foundations of Baking and Confectionery	23UHSN11	I	Home Science – Nutrition
Basic Nutrition and Dietetics	23UHSN21	II	and Dietetics
Nutrition and Health	23UBCN11	I	Biochemistry
Life Style Diseases	23UBCN21	II	
Social and Preventive Medicine	23UMBN11	I	Microbiology
Nutrition & Health Hygiene	23UMBN21	II	
Herbal Medicine	23UBON11	I	Biotechnology
Organic farming and Health Management	23UBON21	II	
Basics of Fashion	23UCFN11	I	Costume Design And
Interior Designing	23UCFN21	II	Fashion
Office Automation	23UCSN11	I	Computer Science
Introduction to Internet and HTML 5	23UCSN21	II	
Office Automation	23UITN11	I	Information Technology
Introduction to HTML	23UITN21	II	
Introduction to HTML	23UCAN11	I	Computer Applications
Fundamentals of Computers	23UCAN21	II	
Introduction to HTML	23UGDN11	I	Computer Applications -
Fundamentals of Computers	23UGDN21	II	Graphic Design
Organic Farming	23UBYN11	I	
Nursery and Landscaping	23UBYN12		Botany
Mushroom Cultivation	23UBYN21	II	
Medicinal Botany	23UBYN22		
Cadet Corps for Career Development I	23UNCN11	I	National Cadet Corps
Cadet Corps for Career Development II	23UNCN21	II	

List of Ability Enhancement Compulsory Courses (AECC) & Generic Elective Courses (GEC) Offered

ABILITY ENHANCEMENT COMPULSORY COURSES (AECC)

- 1. Value Education
- 2. Environmental Studies

GENERIC ELECTIVE COURSES 1

- 1. Human Rights
- 2. Women Studies

GENERIC ELECTIVE COURSES 2

- 1. Constitution of India
- 2. Modern Economics
- 3. Adolescent Psychology
- 4. Disaster Management

B. OUTCOME BASED EDUCATION (OBE) FRAMEWORK

The core philosophy of Outcome Based Education rests in employing a student - centric learning approach to measure the performance of students based on a set of predetermined outcomes. The significant advantage of OBE is that it enables a revamp of the curriculum based on the learning outcomes, upgrade of academic resources, quality enhancement in research and integration of technology in the teaching —learning process. It also helps in bringing clarity among students as to what is expected of them after completion of the Programme in general and the Course in particular. The OBE directs the teachers to channelize their teaching methodologies and evaluation strategies to attain the PEOs and fulfill the Vision and Mission of the Institution.

Vision of the Institution

The founding vision of the Institution is to impart Quality Education to the rural womenfolk and to empower them with knowledge and leadership quality.

Mission of the Institution

The mission of the Institution is to impart liberal education committed to quality and excellence. Its quest is to mould learners into globally competent individuals instilling in them life-oriented skills, personal integrity, leadership qualities and service mindedness.

B.1 Programme Educational Objectives, Programme Outcomes and Programme Specific Outcomes

It is imperative for the institution to set the Programme Educational Objectives (PEOs), Programme Outcomes (POs) and Course Outcomes (COs), consistent with its Vision and Mission statements. The PEOs and the POs should be driven by the mission of the institution and should provide distinctive paths to achieve the stated goals. The PEOs

for each Programme have to fulfill the Vision and Mission of the Department offering the Programme.

Vision of the Department of Microbiology

Our vision is to produce highly qualified and competent students in all areas of the Microbiology. To empower students by developing human capabilities through quality education, making them responsible citizens who can work for the advancement of the society.

Mission of the Department of Microbiology

To produce skilled graduates to be lifelong learner by offering solid theoretical and practical foundations in various disciplines of microbiology and educating them about their professional and ethical responsibilities.

B.1.1 Programme Educational Objectives (PEOs)

PEOs are broad statements that describe the career and professional achievements that the Programme is preparing the graduates to achieve within the first few years after graduation. PEOs are framed for each Programme and should be consistent with the mission of the Institution.

Programme Educational Objectives (PEOs) of B.Sc., Microbiology Programme

The Programme Educational Objectives of B.Sc. Microbiology Programme are to prepare the students

- **PEO1:** To undertake the concept of Microbiology for pursuing higher studies, successful career in medical laboratories, Medical coding sectors, pharmaceutical industries, Food industries and as successful teachers in schools and colleges.
- **PEO2:** To employ their practical skills in Genetics, Molecular Biology, Immunology, Bioinformatics, Industrial, Food, Agricultural and Clinical Microbiology.
- **PEO3:** To excel their capabilities through the use of new technologies to meet societal demands in research and effectively function as an entity in an environment with ethical values

Key Components of the Mission Statement	PI	EO1	PEO2	PEO3
Skilled graduates	√		✓	-
theoretical and practical foundations	√		✓	-
professional and ethical responsibilities.	-		-	√

B.1.2 Programme Outcomes (POs)

POs shall be based on Graduate Attributes (GAs) of the Programme. The GAs are the attributes expected of a graduate from a Programme in terms of knowledge, skills, attitude and values. The Graduate Attributes include Disciplinary Knowledge, Communication Skills, Critical Thinking, Problem Solving, Analytical Reasoning, Research Related Skills, Co-operation/Team Work, Scientific Reasoning, Reflective Thinking, Information/Digital Literacy, Multicultural Competence, Moral and Ethical Awareness/Reasoning, Leadership Qualities and Lifelong Learning.

On successful completion of the Programme, the students will be able to

- apply effectively the acquired knowledge and skill in the field of Arts, Physical Science, Life Science, Computer Science, Commerce and Management for higher studies and employment. (*Disciplinary Knowledge*)
- 2 articulate innovative thoughts and ideas proficiently in both in spoken and written forms. (*Communication Skills*)
- 3 identify, formulate and solve problems in real life situations scientifically / systematically by adapting updated skills in using modern tools and techniques. (Scientific Reasoning and Problem Solving)
- 4 critically analyse, synthesize and evaluate data, theories and ideas to provide valid suggestions through assignments, case studies, Internship and projects for the fullfillment of the local, national and global developmental needs. (*Critical Thinking and Analytical Reasoning*)
- 5 use ICT in a variety of self-directed lifelong learning activities to face career challenges in the changing environment. (*Digital Literacy*, *Self directed and Lifelong Learning*)
- 6 self-manage and function efficiently as a member or a leader in diverse teams in a multicultural society for nation building. (*Co-operation/Team Work and Multicultural Competence*)
- 7 uphold the imbibed ethical and moral values in personal, professional and social life for sustainable environment. (*Moral and Ethical Awareness*)

B.1.3 Programme Specific Outcomes (PSOs)

Based on the Programme Outcomes, Programme Specific Outcomes are framed for each UG Programme. Programme Specific Outcomes denote what the students would

be able to do at the time of graduation. They are Programme specific. It is mandatory that each PO should be mapped to the respective PSO.

On completion of B.Sc. Microbiology Programme, the students will be able to

- **PO1** Disciplinary Knowledge
 - **PSO 1.a:** apply the acquired knowledge about the basic concepts in various disciplines of Microbiology incorporated with knowledge in related courses for higher studies and employment.
 - **PSO 1.b:** demonstrate the techniques, tools and scientific procedures, follow safety measures and interpret the results in the field of Microbiology / chemistry and biology.
- **PO2** Communication Skills
 - **PSO 2**: communicate the strategies in Microbiology effectively to upgrade their career as academicians, lab technicians, medical coders and quality control experts in various organizations.
- PO3 Scientific Reasoning and Problem Solving
 - **PSO 3.a:** explain and elaborate the sustainable development of microbes, their classification, metabolic processes and their molecular mechanisms in a systematic way.
 - **PSO 3.b**: make use of the knowledge and skill to handle various basic and analytical instruments used in microbiology laboratories for analyzing microbial diversity and molecular mechanisms.
- **PO4** *Critical Thinking and Analytical Reasoning*
 - **PSO 4.a:** interpret the applications of biological sciences with molecular techniques to manipulate biological systems and produce novel products to meet the societal needs.
 - **PSO 4.b**: evaluate various diseases and their transmission, treatment, control and preventive methods with the help of modern techniques and involve in research activities in the field of medical laboratory and pharmaceutical industries.
- PO5 Digital Literacy, Self Directed and Lifelong Learning
 - **PSO 5**: make use of ICT in their career for self-directed and lifelong learning in newly emerging disciplines of Microbiology and their area of interest.
- **PO6** Co-operation/Team Work and Multicultural Competence
 - **PSO 6:** work in a team with team spirit or lead with entrepreneurial aspects and

recent updates in course contents.

PO7 –Moral and Ethical Awareness

PSO 7: uphold and develop scientific responsibility towards social and ethical in the laboratory works of Microbiology.

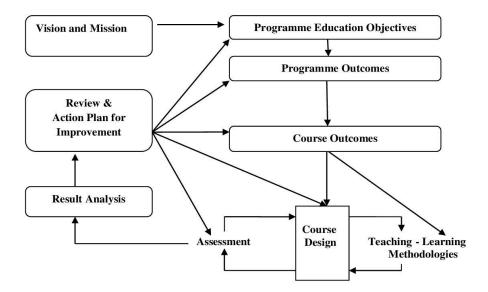
PO-PEO Mapping Matrix

Attainment of PEOs can be measured by a PO-PEO matrix. PEOs should evolve through constant feedback from alumnae, students, industry, management, *etc*. It is mandatory that each PEO should be mapped to at least one of the POs.

PEOs	PEO1	PEO2	PEO3
POs/PSOs			
PO1/PSO1.a	-	✓	√
PO1/PSO1.b	✓	✓	√
PO2/PSO2.a	✓	✓	-
PO2/PSO2.b	✓	✓	-
PO3/PSO3	-	✓	✓
PO4/PSO4.a	-	✓	√
PO4/PSO4.b	✓	✓	-
PO5/PSO5	✓	√	-
PO6/PSO6	-	✓	√
PO7/PSO7	-	-	√

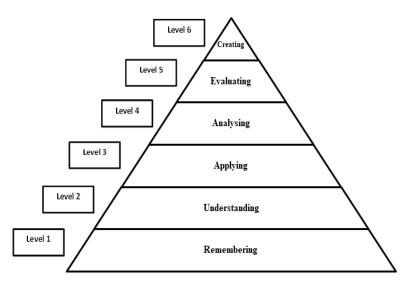
B.1.4 Course Outcomes (COs)

Course Outcomes are narrow statements restricted to the Course contents given in five units. Course Outcomes describe what students would be capable of, after learning the contents of the Course. They reflect the level of knowledge gained, skills acquired and attributes developed by the students after learning of Course contents. COs are measurable, attainable and manageable in number. COs contribute to attain POs in such a way that each CO addresses at least one of the POs and also each PO is reasonably addressed by adequate number of COs.



It is important to determine the methods of assessment. A comprehensive assessment strategy may be outlined using the revised Bloom's Taxonomy levels.

BLOOM'S TAXONOMY



CO - PO Mapping of Courses

After framing the CO statements, the COs framed for each Course is mapped with POs based on the relationship that exists between them. The COs which are not related to any of the POs is indicated with (-), signifying Nil. Measurement Mapping is based on Four Points Scale [High (H), Medium (M), Low (L) and Nil (-)]. For calculating weighted percentage of contribution of each Course in the attainment of the respective POs, the weights assigned for H, M and L are 3, 2and 1 respectively.

CO-PO/PSO Mapping Table (Course Articulation Matrix)

PO/PSOs	PO1/	PO2/	PO3/	PO4/	PO5/	PO6/	PO7/
COs	PSO1	PSO2	PSO3	PSO4	PSO5	PSO6	PSO7
CO1							
CO2							
CO3							
CO4							
CO5							

ELIGIBILITY FOR ADMISSION

The candidate should have passed the Higher Secondary Examination conducted by the Board of Higher Secondary Education, Tamil Nadu or any other equivalent examination accepted by the Academic Council with Biology as one of the subjects in Higher Secondary Course.

DURATION OF THE PROGRAMME

The candidates shall undergo the prescribed Programme of study for a period of three academic years (six semesters).

MEDIUM OF INSTRUCTION

English

COURSES OFFERED

Part I	:	Tamil/Hindi/Alternate Course
Part II	:	English
Part III	:	Core Courses
	:	Elective Courses
	:	Elective Courses: Discipline Specific Elective Courses
	:	Self Study Course
Part IV	:	Skill Enhancement Courses (SEC)
	:	Field Project/Internship
	:	Non-Major Elective Courses (NMEC)
	:	Ability Enhancement Compulsory Courses (AECC)
	:	Generic Elective Courses (GEC)
	:	Self Study Course
Part V	:	National Service Scheme/ Physical Education/ Youth Red Cross
		Society/ Red Ribbon Club/ Science Forum/ Eco Club/ Library and
		Information Science/ Consumer Forum/ Health and Fitness Club
		and National Cadet Corps/ Rotaract club

B.2 EVALUATION SCHEME

B.2.1.PART II

Components	Internal Assessment Marks	Summative Examination Marks	Total Marks
Theory	15	75	100
Practical	5+5	-	

INTERNAL ASSESSMENT

Distribution of Marks

Mode of Evaluation		Marks
Periodic Test	:	15
Practical	:	5+5
Total	:	25

Three Periodic Tests - Average of the best two will be considered

B.2.2.Part I & PART III - Core Courses, Discipline Specific Elective Courses & Elective Courses

Components	Internal Assessment	External Examination	Total
	Marks	Marks	Marks
Theory	25	75	100

INTERNAL ASSESSMENT

Distribution of Marks

Theory

Mode of Evaluation			Marks
Internal Test		:	15
Assignment	K3 Level	:	5
Quiz	K2 Level	:	5
Total		:	25

Three Periodic Tests - Average of the best two will be considered

Two Assignments - Better of the two will be considered

Three Quiz Tests - Best of the three will be considered

Duration: 2 Hours

Duration: 3 Hours

Practical

Mode of Evaluation		Marks
Internal Test	:	30
Record & Performance	:	10
Total	:	40

Internal Test - Average of the best two will be considered

Question Pattern for Internal Tests

Section	Questions No.	Types of Question	No. of Questions	No. of Questions to be answered	Marks for each Question	Total Marks
A	1 - 4	Multiple Choice	4	4	1	4
В	5 -6	Internal Choice - Either or Type	3	3	7	21
С	8 -9	Internal Choice - Either or Type	2	2	10	20
*					Total	45*

^{*}The total marks obtained in the Internal Test will be calculated for 15 marks

SUMMATIVE EXAMINATION

Question Pattern

Section	Q. No.	Types of Question	No. of Questions	No. of Questions to be answered	Marks for each Question	Total Marks
A	1 -10	Multiple Choice	10	10	1	10
В	11 - 15	Internal Choice – Eitheror Type	5	5	7	35
С	16 - 18	Internal Choice –Either or Type	3	3	10	30
					Total	75

B.2.3 PART IV - Skill Enhancement Courses, Non Major Elective Courses and

Foundation Course

INTERNAL ASSESSMENT

Distribution of Marks

Theory

Mode of	Evaluation	Marks			
Internal Test		:	15		
Assignment	K2 Level	:	5		
Quiz	K2 Level	:	5		
	Total	:	25		

Three Periodic Tests - Average of the best two will be considered

Two Assignments - Better of the two will be considered

Three Quiz Tests - Best of the three will be considered

Question Pattern for Periodic Tests

Section	Q. No.	Types of Question	No. of Questions	No. of Questions to be answered	Marks for each Question	Total Marks
A	1 - 3	Internal Choice - Either or Type	3	3	5	15
В	4	Internal Choice – Eitheror Type	1	1	10	10
					Total	25

Summative Examination

Mode of Evaluation		Marks
Summative Examination	:	50
Multiple Choice Questions (K2 Level)	:	25
Total	:	75

Question Pattern

Section	Q. No.	Types of Question	No. of Ques tions	No. of Questions to be answered	Marks for each Question	Total Marks
A	1 - 5	Internal Choice - Either Or Type	5	5	6	30
В	6 - 7	Internal Choice – Either Or Type	2	2	10	20
					Total	50

Duration: 2 Hours

Duration: 1 Hour

B.2.6. Part V – Extension Activities

Assessment by Internal Examiner only

Distribution of Marks

Mode of Evaluation		Marks
Attendance	:	5
Performance	:	10
Report/Assignment/Project/Camp/Practical	:	10
Total	:	25*

^{*}The marks obtained will be calculated for 100 marks

ELIGIBILITY FOR THE DEGREE

- The candidate will not be eligible for the Degree without completing the prescribed Courses of study, lab work, *etc.*, and a minimum Pass marks in all the Courses.
 - No Pass minimum for Internal Assessment.
 - ➤ Pass minimum for External Examination is 27 marks out of 75 marks for Core Courses, Discipline Specific Elective Courses and Allied Courses.
 - ➤ Pass minimum for External Examination is 21 marks out of 60 marks for Skill Enhancement Courses and Non Major Elective Courses.
 - > The aggregate minimum pass percentage is 40.
 - Pass minimum for External Practical Examination is 21 marks out of 60 marks.
 - ➤ Pass minimum for Ability Enhancement Compulsory Courses and Generic Elective Courses is 40 marks.
 - ➤ Pass minimum for Self Study Courses is 40 marks.

Attendance

- For UG, PG Programmes,
 - a) The students who have attended the classes for 76 days (85%) and above are permitted to appear for the Summative Examinations without any condition.
 - b) The students who have only 60-75 days (66% 84%) of attendance are permitted to appear for the Summative Examinations after paying the required fine amount and fulfilling other conditions according to the respective cases.
 - c) The students who have attended the classes for 59 days and less upto 45 days (50% 65%) can appear for the Summative Examinations only after

getting special permission from the Principal.

- d) The students who have attended the classes for 44 days or less (<50%) cannot appear for the Summative Examinations and have to repeat the whole semester.
 - For Part V in UG Programmes, the students require 75 % of attendance to get a credit.
 - ➤ For Certificate, Diploma, Advanced Diploma and Post Graduate Diploma Programmes, the students require 75% of attendance to appear for the Theory/Practical Examinations.

These rules come into effect from 2020-2021 onwards.

B.3 ASSESSMENT MANAGEMENT PLAN

An Assessment Management Plan that details the assessment strategy both at the Programme and the Course levels is prepared. The continuous assessment is implemented using an assessment rubric to interpret and grade students.

B.3.1 Assessment Process for CO Attainment

Assessment is one or more processes carried out by the institution that identify, collect and prepare data to evaluate the achievement of Course Outcomes and Programme Outcomes. Course Outcome is evaluated based on the performance of students in the Continuous Internal Assessments and in End Semester Examination of a Course. Target levels of attainment shall be fixed by the Course teacher and Heads of the respective departments.

Direct Assessment (Rubric based) - Conventional assessment tools such as Term Test, Assignment, Quiz and End Semester Summative Examination are used.

Indirect Assessment – Done through Course Exit Survey.

CO Assessment Rubrics

For the evaluation and assessment of COs and POs, rubrics are used. Internal assessment contributes 40% and End Semester assessment contributes 60% to the total attainment of a CO for the theory Courses. For the practical Courses, internal assessment contributes 50% and Semester assessment contributes 50% to the total attainment of a CO. Once the Course Outcome is measured, the PO can be measured using a CO-PO matrix.

CO Attainment

Direct CO Attainment

Course Outcomes of all Courses are assessed and the CO – wise marks obtained by all the students are recorded for all the assessment tools. The respective CO attainment level is evaluated based on set attainment rubrics.

Target Setting for Assessment Method

For setting up the target of internal assessment tools, 55% of the maximum mark is fixed as target. For setting up the target of End Semester Examination, the average mark of the class shall be set as target.

Formula for Attainment for each CO

Attainment = Percentage of students who have scored more than the target marks

	Number of Students who scored more than the Target	
Percentage of Attainment=		x 100
	Total Number of Students	

Attainment Levels of COs

Assessment Methods		Attainment Levels
Internal Assessment	Level 1	50% of students scoring more than set target marks
		in Internal Assessment tools
	Level 2	55% of students scoring more than set target marks
		in Internal Assessment tools
	Level 3	60% of students scoring more than set target marks in internal Assessment tools
		iii iiiteritai Assessiiieiit toois
End Semester Summative	Level 1	50% of students scoring more than average marks
Examination		in End Semester Summative Examination
	Level 2	55% of students scoring more than average marks
		in End Semester Summative Examination
	Level 3	60% of students scoring more than average marks in End Semester Summative Examination

Indirect CO Attainment

At the end of each Course, an exit survey is conducted to collect the opinion of the students on attainment of Course Outcomes. A questionnaire is designed to reflect the views of the students about the Course Outcomes.

Overall CO Attainment= 75% of Direct CO Attainment + 25 % of Indirect CO Attainment

In each course, the level of attainment of each CO is compared with the predefined targets. If the target is not reached, the Course teacher takes necessary steps for the improvement to reach the target.

For continuous improvement, if the target is reached, the Course teacher can set the target as a value greater than the CO attainment of the previous year.

B.3.2 Assessment Process for Overall PO Attainment

With the help of CO - PO mapping, the PO attainment is calculated. PO assessment is done by giving 75% weightage to direct assessment and 25% weightage to indirect assessment. Direct assessment is based on CO attainment, where 75% weightage is given to attainment through End Semester Examination and 25% weightage is given to attainment through Internal assessments. Indirect assessment is done through Graduate Exit Survey and participation of students in Cocurricular/ Extra curricular activities.

PO Assessment Tools

Mode of Assessment	Assessment	Description
	Tool	
Direct Attainment	СО	This is computed from the calculated CO
(Weightage -75%)	Assessment	Attainment value for each Course
Indirect Attainment	Graduate	At the end of the Programme, Graduate Exit
(Weightage - 25%)	Exit Survey	Survey is collected from the graduates and it
	10%	gives the opinion of the graduates on attainment
		of Programme Outcomes
	Co-curricular/	For participation in Co-curricular/Extra-curricular
	Extra-	activities during the period of their study.
	curricular	

Programme Articulation Matrix (PAM)

Course Code	Course Title	PO1	PO2	PO3	PO4	PO5	PO6	PO7
Average Direct PO Attainment								
Direct PO Attainment in percentage								

Indirect Attainment of POs for all Courses

POs	PO1	PO2	PO3	PO4	PO5	PO6	PO7
Graduate Exit Survey							
Indirect PO Attainment							

Attainments of POs for all Courses

POs	PO1	PO2	PO3	PO4	PO5	PO6	PO7
Direct Attainment (Weightage - 75%)							
Indirect Attainment (Weightage - 25%)							
Overall PO Attainment							

Overall PO Attainment = 75% of Direct PO Attainment +

25% of Indirect PO Attainment (Graduate Exit Survey & Participation in Co- curricular and Extra curricular Activities)

Expected Level of Attainment for each of the Programme Outcomes

POs	Level of Attainment
Attainment Value ≥70%	Excellent
60% ≤ Attainment Value < 70%	Very Good
50% ≤ Attainment Value < 60%	Good
40% ≤ Attainment Value < 50%	Satisfactory
Attainment Value <40%	Not Satisfactory

Level of PO Attainment

Graduation Batch	Overall PO Attainment	Whether Expected Level of
	(in percentage)	PO is Achieved?
		(Yes/No)

B.3.3 Assessment Process for PEOs

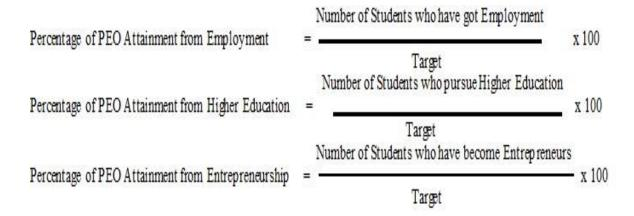
The curriculum is designed so that all the Courses contribute to the achievement of PEOs. The attainment of PEOs is measured after 5 years of completion of the Programme only through indirect methods.

Target for PEO Attainment

Assessment Criteria	Target (UG)	Target (PG)
Record of Employment	15% of the class strength	30% of the class
Progression to Higher Education	50% of the class strength	5% of the class
Record of Entrepreneurship	2% of the class strength	5% of the class

Attainment of PEOs

Assessment Criteria & Tool	Weightage
Record of Employment	10
Progression to Higher Education	20
Record of Entrepreneurship	10
Feedback from Alumnae	30
Feedback from Parents	10
Feedback from Employers	20
Total Attainment	100



Expected Level of Attainment for each of the Programme Educational Objectives

POs	Level of Attainment
Attainment Value ≥70%	Excellent
60% ≤ Attainment Value < 70%	Very Good
50% ≤ Attainment Value < 60%	Good
40% ≤ Attainment Value < 50%	Satisfactory
Attainment Value <40%	Not Satisfactory

Level of PEO Attainment

Overall PEO Attainment	Whether Expected Level of
(in percentage)	PEO is Achieved? (Yes/No)

C. PROCESS OF REDEFINING THE PROGRMME EDUCATIONAL OBJECTIVES

The college has always been involving the key stakeholders in collecting information and suggestions with regard to curriculum development and curriculum revision. Based on the information collected the objectives of the Programme are defined, refined and are inscribed in the form of PEOs. The level of attainment of PEOs defined earlier will be analyzed and will identify the need for redefining PEOs. Based on identified changes in terms of curriculum, regulations and PEOs, the administrative system like Board of Studies, Academic Council and Governing Body may recommend appropriate actions. As per the Outcome Based Education Framework implemented from the Academic Year 2020 -2021, the following are the Programme Structure, the Programme Contents and the Course Contents of B.Sc. Microbiology Programme.



(Belonging to Virudhunagar Hindu Nadars)

An Autonomous Institution Affiliated to Madurai Kamaraj University, Madurai Re-accredited with 'A' Grade (3rd Cycle) by NAAC

VIRUDHUNAGAR - 626 001

BACHELOR OF SCIENCE MICROBIOLOGY (2024)

Programme Structure - Allotment of Hours and Credits For those who join in the Academic Year 2023-2024

	Semester						Total
Components	Ι	II	III	IV	V	VI	Number of Hours / Credits
Part I: Tamil /Hindi	6(3)	6(3)	6 (3)	6(3)			24 (12)
Part II: English	6(3)	6(3)	6 (3)	6(3)			24 (12)
Part III: Core, Allied and DSEC Cour	rses:		•				
Core Course	5(5)	5(5)	5(5)	5(5)	4 (4)	5(4)	29 (28)
Core Course	-	-	-	-	4 (4)	5(4)	9 (8)
Core Course	-	-	-	-	4 (4)	4(4)	8 (8)
Core Course Practical	5 (3)	5 (3)	5(3)	4(3)	5 (3)	5 (3)	29 (18)
Core Course Project	-	-	-	-	1(1)		1 (1)
DSEC	-	-	-	-	4 (3)	5 (3)	9 (6)
DSEC Practical	-	_	-	-	4 (2)	4(2)	8 (4)
Elective Course	4 (4)	4 (4)	4 (4)	4 (4)	-		16 (16)
Self Study Course	-	-		-	-	0(1)	0(1)
Part IV: Skill Enhancement Courses, N	J		Courses	, Ability	Enhancen	nent Com	pulsory
Courses, Generic Elective Courses, & Se		Course	1 (1)				3 (3)
SEC	2(2)	2 (2)	1(1)	2 (2)	2 (2)	2 (2)	
		2(2)	2 (2)	2 (2)	2 (2)	2 (2)	10(10)
Non Major Elective	2(2)	2(2)	_	-	- 2 (2)	-	4 (4)
AECC 1 (Value Education)	-	-	-	- 2 (2)	2 (2)	-	2 (2)
AECC 2 (Environmental Studies)	-	-	- 1 (1)	2 (2)	-	-	2 (2)
GEC 1	-	-	1(1)	1 (1)	-	-	1 (1)
GEC 2	-	-	-	1 (1)	- 0 (1)	-	1(1)
Self Study Course	-	-	-	- 0 (1)	0(1)		0(1)
Internship/ Field Project Part V – Extension Activities	-	-	-	0(1)	-	-	0(1) 0(1)
Total	30	30	30	30	30	30	` '
ा ० च्या	(22)	(22)	(22)	(25)	(26)	(23)	180 (140)
Extra Credit Course (Self Study	-	-	-	•	0 (2)	-	0 (2)
Course)							

DSEC: Discipline Specific elective Course; SEC-Skill Enhancement Course;

AECC-Ability Enhancement Compulsory Courses; GEC-Generic Elective Courses



(Belonging to Virudhunagar Hindu Nadars)
An Autonomous Institution Affiliated to Madurai Kamaraj University, Madurai
Re-accredited with 'A' Grade (3rd Cycle) by NAAC

VIRUDHUNAGAR - 626 001

B.Sc., MICROBIOLOGY-2024 PROGRAMME CONTENT SEMESTER I 2023-2024 onwards

S.	C	mn on or 4a	Title of the	Course	se Hours Per Credits		Exam.		Mark	XS.
No ·		mponents	Course	Code	Week	Credits	Hours	Int.	Ext.	Total
1.	Part I		Tamil/Hindi	23UTAG11/ 23UHDG11	6	3	3	25	75	100
2.	Part II	[English	23UENG11	6	3	3	25	75	100
3.	Part III	Core Course -1	Fundamentals of Microbiology and Microbial Diversity	23UMBC11	5	5	3	25	75	100
4.		Core Course -2 Practical - I	Fundamentals of Microbiology and Microbial Diversity Practical	23UMBC11P	5	3	3	40	60	100
5.		Elective Course	Basic and Clinical Biochemistry	23UMBA11	4	4	3	25	75	100
6.	Part IV	NME-1	Social and Preventive medicine	23UMBN11	2	2	3	25	75	100
7		SEC-1 Foundation Course	Microbial Taxonomy	23UMBF11	2	2	3	25	75	100
				Total	30	22				700

B.Sc. Microbiology - SEMESTER II

C No	Components		Title of the Course	Course	Hours	G 14	Exam.	Marks		
S.No.	Col	mponents	True of the Course	Code	Per Credit Week		Hours	Int.	Ext.	Total
1.	Part I		Tamil/ Hindi	23UTAG21/ 23UHDG21	6	3	3	25	75	100
2.	Part I	I	English	23UENG21	6	3	3	25	75	100
3.	Part III	Core Course -3	Microbial Physiology and Metabolism	23UMBC21	5	5	3	25	75	100
4.		Core Course – 4 Practical II	Microbial Physiology and Metabolism Practical	23UMBC21P	5	3	3	40	60	100
5.		Elective Course	Bioinstrumentation	23UMBA21	4	4	3	25	75	100
6.	Part IV	NME-2	Nutrition & Health Hygiene	23UMBN21	2	2	3	25	75	100
7	SEC-2		Sericulture	23UMBS21	2	2	3	25	75	100
	•	•	30	22				700		



(Belonging to Virudhunagar Hindu Nadars)

An Autonomous Institution Affiliated to Madurai Kamaraj University, Madurai Re-accredited with 'A' Grade (3rd Cycle) by NAAC

VIRUDHUNAGAR - 626 001

B.Sc. Microbiology (2023-2024 onwards)

Semester I	FUNDAMENTALS OF	Hours/Week: 5			
Core Course – 1	MICROBIOLOGY AND	Credits: 5			
Course Code	MICROBIAL DIVERSITY	Internal	External		
23UMBC11		25	75		

COURSE OUTCOMES

On Completion of the Course, the students will be able to

- **CO1:** Recall the historical events to understand the fundamentals of Microbiology. (K1)
- **CO2:** Discuss the detailed structure, functions and growth of microorganisms. (K2)
- CO3: Explain the various microbiological techniques and growth medium involved in culturing microorganisms. (K2)
- **CO4:** Interpret the working mechanism of different microscopes to study the organelle features and diversity of microorganisms. (K3)
- **CO5:** Apply the concept of Culture techniques, Modes of sterilization and Microscopes to learn the microbial diversity. (K3)

UNIT I

History and Evolution of Microbiology, Classification – Three kingdom, five kingdom, six kingdom and eight kingdom. Microbial biodiversity: Introduction to microbial biodiversity-ecological niche. Basic concepts of Eubacteria, Archaebacteria and Eucarya. Conservation of Biodiversity. (15 Hours)

UNIT II

Structure of Bacterial cell wall, cell membrane, capsule, flagella, pili, mesosomes, chlorosomes, phycobilisomes, spores, and gas vesicles. Structure of fungi (Mold and Yeast), Structure of microalgae. Differences between prokaryotic and eukaryotic microorganisms.

(15 Hours)

UNIT III

Bacterial culture media and pure culture techniques. Mode of cell division, Quantitative measurement of growth. Anaerobic culture techniques.

(15 Hours)

UNIT IV

Microscopy – Simple, bright field, dark field, phase contrast, fluorescent, electron microscope – TEM & SEM. Stains and staining methods. (15 Hours)

UNIT V

Sterilization—moist heat - autoclaving, dry heat — Hot air oven, radiation — UV, Ionization, filtration — membrane filter and disinfection, antiseptic; Antimicrobial agents.

(15 Hours)

Text Books

- Pelczar.M. J., Chan E.C.S. and Noel. R.K. (2007). Microbiology. 7th Edition.,McGraw –Hill, New York.
- Willey J., Sherwood L., and Woolverton C. J., (2017). Prescott's Microbiology. 10th
- Edition., McGraw-Hill International edition.
- Tortora, G.J., Funke, B.R., Case, C.L. (2013). Microbiology. An Introduction 11th Edition., A La Carte Pearson.
- Salle. A.J (1992). Fundamental Principles of Bacteriology. 7th Edition., McGraw Hill Inc.New York.
- Boyd, R.F. (1998). General Microbiology,2nd Edition., Times Mirror, Mosby CollegePublishing, St Louis.

References Books

- Jeffrey C. Pommerville., Alcamo's Fundamentals of Microbiology (9th Edition). Jones &Bartlett learning 2010.
- 2 Stanier R.Y, Ingraham J. L., Wheelis M. L., and Painter R. R. (2010). General Microbiology, 5th Edition., MacMillan Press Ltd
- Tortora, G.J., Funke, B.R. and, Case, C.L (2013). Microbiology-An Introduction, 11th Edition., Benjamin Cummings.
- 4 Nester E., Anderson D., Roberts C. E., and Nester M. (2006). Microbiology-A Human Perspective, 5th Edition., McGraw Hill Publications.
- 5 Madigan M.T., Martinko J.M., Stahl D.A, and Clark D. P. (2010). Brock Biology of
 - Microorganisms, 13th Edition Benjamin-Cummings Pub Co.

Web Resources

https://www.cliffsnotes.com/study-guides/biology/microbiology/introduction-tomicrobiology/a-brief-history-of-microbiology

- 2 https://www.keyence.com/ss/products/microscope/bzx/study/principle/structure.jsp
- 3 https://www.ncbi.nlm.nih.gov/pmc/articles/PMC6604941/#
- 4 https://bio.libretexts.org/@go/page/9188
 - https://courses.lumenlearning.com/boundless-microbiology/chapter/microbial-
- 5 nutrition/

Course Code	PO	D 1	PO2	PC	D 3	PC)4	PO5	PO6	PO7
23UMBC11										
	PSO	PSO	PSO	PSO	PSO	PSO	PSO	PSO	PSO	PSO
	1.a	1.b	2	3.a	3.b	4.a	4.b	5	6	7
CO1	2	3	3	1	2	-	1	1	-	2
CO2	2	-	1	2	-	1	-	-	-	1
CO3	3	3	2	-	2	2	-	1	-	2
CO4	1	2	-	1	-	-	-	2	-	1
CO5	1	3	2	2	1		1	-	-	2

Mrs. J.Jeya **Head of the Department** Mrs.M.M.Fatima mansoora **Course Designer**



(Belonging to Virudhunagar Hindu Nadars)
An Autonomous Institution Affiliated to Madurai Kamaraj University, Madurai
Re-accredited with 'A' Grade (3rd Cycle) by NAAC

VIRUDHUNAGAR - 626 001

B.Sc. Microbiology (2023-2024 onwards)

Semester I	FUNDAMENTALS OF	Hours/Week	:: 5
Core Course – 2 Practical-I	MICROBIOLOGY AND MICROBIAL DIVERSITY PRACTICAL	Credits: 3	
Course Code 23UMBC11P	TRACTICAL	Internal 40	External 60

Course Outcomes:

CO1	Practice sterilization methods; learn to prepare media and their quality control. (K2)
CO2	Learn streak plate, pour plate and serial dilution and pigment production of microbes. (K2)
CO3	Understand Microscopy methods, different Staining techniques and motility test. (K3)
CO4	Observe culture characteristics of microorganisms. (K3)
CO5	Study on Microbial Diversity using Hay Infusion Broth-Wet mount (K3)

UNIT I

Cleaning of glass wares, Microbiological good laboratory practice and safety. Sterilization and assessment of sterility– Autoclave, hot air oven, and membrane filtration.

. (15 Hours)

UNIT II

Media preparation: liquid media, solid media, semi-solid media, agar slants, agar deeps, agar plates. (15 Hours)

UNIT III

Preparation of basal, differential, enriched, enrichment, transport, and selective media preparation- quality control of media, growth supporting properties, sterility check of media. Pure culture techniques: streak plate, pour plate, decimal dilution. (15 Hours)

UNIT IV

Culture characteristics of microorganisms: growth on different media, growth characteristics, and description. Demonstration of pigment production. Microscopy: light microscopy and bright field microscopy. (15 Hours)

UNIT V

Staining techniques: smear preparation, simple staining, Gram's staining and endospore staining. Study on Microbial Diversity using Hay Infusion Broth-Wet mount to show different types of microbes, hanging drop. (15 Hours)

Text Books

- James G Cappucino and N. Sherman MB(1996). A lab manual Benjamin Cummins, New York 1996.
- 2 Kannan. N (1996). Laboratory manual in General Microbiology. Palani Publications.
- 3 Sundararaj T (2005). Microbiology Lab Manual (1st edition) publications.
- Gunasekaran, P. (1996). Laboratory manual in Microbiology. New Age International Ld., Publishers, New Delhi.
- 5 R C Dubey and D K Maheswari (2002). Practical Microbiology. S. Chand Publishing.

References Books

- 1 Atlas.R (1997). Principles of Microbiology, 2nd Edition, Wm.C.Brown publishers.
- 2 Amita J, Jyotsna A and Vimala V (2018). Microbiology Practical Manual. (1st Edition). Elsevier India
- 3 Talib VH (2019). Handbook Medical Laboratory Technology. (2nd Edition). CBS
- Wheelis M, (2010). Principles of Modern Microbiology, 1st Edition. Jones and Bartlett Publication.
- 5 Lim D. (1998). Microbiology, 2nd Edition, WCB McGraw Hill Publications.

Web Resources

- 1 http://www.biologydiscussion.com/micro-biology/sterilisation-and-disinfection-methods-and-principles-microbiology/24403.
- 2 https://www.ebooks.cambridge.org/ebook.jsf?bid=CBO9781139170635
- 3 https://www.grsmu.by/files/file/university/cafedry//files/essential_microbiology.pdf

- 4 https://microbiologyinfo.com/top-and-best-microbiology-books/
 https://www.cliffsnotes.com/studyguides/biology/microbiology/introduction-to-
- 5 <u>microbiology/a-brief-history-of-microbiology</u>

Course Code 23UMBC11P	PO1		PO2	PO	D3	PC)4	PO5	PO6	PO7
	PSO									
	1.a	1.b	2	3.a	3.b	4.a	4.b	5	6	7
CO1	2	1	3	1	2	1	-	-	2	1
CO2	1	-	2	2	-	2	1	1	-	-
CO3	2	2	2	1	1	-	1	-	2	-
CO4	1	1	3	-	-	1	2	1	2	1
CO5	1	1	-	2	1	-	-	1	1	-

Mrs. J.Jeya **Head of the Department** Mrs.A.Hemalatha **Course Designer**



(Belonging to Virudhunagar Hindu Nadars)

An Autonomous Institution Affiliated to Madurai Kamaraj University, Madurai Re-accredited with 'A' Grade (3rd Cycle) by NAAC

VIRUDHUNAGAR - 626 001

B.Sc. Microbiology (2023-2024 onwards)

Semester I	DAGIG AND OF INTOAT	Hours/Week	: 4
Elective Course	BASIC AND CLINICAL BIOCHEMISTRY	Credits: 4	
Course Code 23UMBA11		Internal 25	External 75

Course Outcomes:

- CO1 Recall the structure, classification, significance and metabolic disorders of biomolecules (K1)
- CO2 Explain the physicochemical properties and functions of biomolecules and its metabolism. (K2)
- CO3 Illustrate the structural organisation of macromolecules and diseases related to inborn errors of metabolism. (K2)
- CO4 Develop the biochemical basis and metabolic abnormalities of macromolecules. (K3)
- CO5 Identify the imbalances of enzymes in organ function and relate the role of Clinical Biochemistry in screening and diagnosis. (K3)

UNIT I

Biomolecules -Carbohydrate – General properties, function, structure, classification—monosaccharides (Glucose, Fructose, Galactose), Oligosaccharides (Sucrose, Maltose, Lactose) and polysaccharides (Starch, Glycogen,) and biological significance. Lipids – General properties, functions, structure, classification (Simple, Derived and Complex), Cholesterol, LDL, HDL – biological significance. (12 Hours)

UNIT II

Biomolecules - Amino acids – General properties, functions, structure, classification and biological significance. Proteins– General structure, Properties, functions, classification and biological significance.) (12 Hours)

UNIT III

Disorders of Metabolism: Disorders of carbohydrate metabolism: diabetes mellitus, ketoacidosis, hypoglycemia, glycogen storage diseases, galactosemia and lactose intolerance. Disorders of lipid metabolism: hyperlipidemia, hyperlipoproteinemia, hypercholesterolemia, hypertriglyceridemia, sphingolipidosis... (12 Hours)

UNIT IV

Disorders of Metabolism: Disorders of amino acid metabolism: alkaptonuria, phenylketonuria, phenylalaninemia, homocystineuria, tyrosinemia, aminoacidurias. (12 Hours)

UNIT V

Evaluation of organ function tests: Assessment and clinical manifestations of renal, hepatic, pancreatic, gastric and intestinal functions. Diagnostic enzymes: Principles of diagnostic enzymology. Clinical significance of aspartate aminotransferase, alanine aminotransferase, creatine kinase, aldolase and lactate dehydrogenase. (12 Hours)

Text Books

- Satyanarayana, U. and Chakrapani, U(2014).Biochemistry,4th Edition, Made Simple Publisher.
- Jain J L, Sunjay Jain and Nitin Jain (2016). Fundamentals of Biochemistry, 7th Edition, S Chand Company.
- AmbikaShanmugam's (2016). Fundamentals of Biochemistry for Medical Students, 8th Edition. Wolters Kluwer India Pvt Ltd.
- Vasudevan. D.M.Sreekumari.S, Kannan Vaidyanathan (2019). Textbook Of Biochemistry For Medical Students. Kindle edition, Jaypee Brothers Medical Publishers
- Jeremy M. Berg, Lubert Stryer, John L. Tymoczko, Gregory J. Gatto (2015). Biochemistry, 8th edition. WH Freeman publisher.

References Books

- AmitKessel&Nir Ben-Tal (2018). Introduction to Proteins: structure, function and motion. 2nd Edition, Chapman and Hall.
- David L. Nelson and Michael M. Cox (2017).Lehninger Principles of Biochemistry, 7th Edition W.H. Freeman and Co., NY.
- LupertStyrer, Jeremy M. Berg, John L. Tymaczko, Gatto Jr., Gregory J (2019). Biochemistry. 9th Edition ,W.H.Freeman& Co. New York.
- 4. Donald Voet, Judith Voet, Charlotte Pratt (2016). Fundamentals of Biochemistry: Life at the Molecular Level, 5th Edition, Wiley.
- Joy PP, Surya S. and AswathyC (2015). Laboratory Manual of Biochemistry, Edition 1.,Publisher:Kerala agricultural university.

Web Resources

- 1 https://www.abebooks.com > plp
- 2 https://kau.in/document/laboratory-manual-biochemistry
- 3 https://metacyc.org
- 4 https://www.medicalnewstoday.com
- 5 https://journals.indexcopernicus.com

Course Code	PO	D 1	PO2	PO	D 3	PC)4	PO5	PO6	PO7
23UMBA11										
	PSO	PSO	PSO	PSO	PSO	PSO	PSO	PSO	PSO	PSO
	1.a	1.b	2	3.a	3.b	4.a	4.b	5	6	7
CO1	3	2	3	-	-	2	1	-	1	1
CO2	2	2	2	1	1	-	2	1	-	2
CO3	2	2	2	1	1	1	2	1	-	1
CO4	1	2	1	-	-	1	2	-	1	2
CO5	1	1	2	2	1	2	2	-	1	-

Mrs. J.Jeya **Head of the Department** Mrs. J.Jeya Course Designer



(Belonging to Virudhunagar Hindu Nadars)
An Autonomous Institution Affiliated to Madurai Kamaraj University, Madurai
Re-accredited with 'A' Grade (3rd Cycle) by NAAC

VIRUDHUNAGAR - 626 001

B.Sc. Microbiology (2023-2024 onwards)

Semester I		Hours/Week	: 2
NME-1	SOCIAL AND PREVENTIVE MEDICINE	Credits: 2	
Course Code 23UMBN11	INDUIGH (E	Internal 25	External 75

Course Outcomes:

CO1	Identify the health information system (K1)
CO2	Associate various factors with health management system(K2)
CO3	Choose the appropriate health care services (K2)
CO4	Appraise the role of preventive medicine in community setting (K3)
CO5	Recommend the usage of alternate medicine during outbreaks (K3)

UNIT I

Introduction to social medicine:

History of social medicine-concepts of health and disease-social determinants of health and disease-Health and quality of life-Health information system- measures of population health-health policies.. (6 Hours)

UNIT II

Health management:

Applications of behavioral sciences and psychology in health management- nutritional programs for health management-water and sanitation in human health-national programs for communicable and non-communicable diseases- environmental and occupational hazards and their control. (6 Hours)

UNIT III

Health care and services:

Health care of the community-information, education, communication and training in health-maternal & child health-school health services- Geriatrics-care and welfare of the aged-mental health-health services through general practitioners. (6 Hours)

UNIT IV

Preventive medicine:

Introduction- role of preventive medicine- levels of prevention-Risk assessment in communities and vulnerable population –surveillance, monitoring and reporting of disease outbreaks - forecasting and control measures in community setting – early detection methods. (6 Hours)

UNIT V

Prevention through alternate medicine:

Unani, Ayurveda, Homeopathy, Naturopathy systems in epidemic and pandemic outbreaks. International health regulations. Infectious disease outbreak case studies and precautionary response during SARS and MERS coronavirus, Ebola and novel SARS-COV2 outbreaks.

(6 Hours)

Text Books

- 1. Park.K (2021). Textbook of preventive and social medicine, 26th edition. Banarsidas Bhanot publishers.
- 2. Mahajan& Gupta (2013). Text book of preventive and social medicine, 4th edition. Jaypeebrothers medical publishers.
- 3. Chun-Su Yuan, Eric J. Bieber, Brent Bauer (2006). Textbook of Complementary and Alternative Medicine. Second Edition. Routledge publishers.
- 4. Vivek Jain (2020). Review of Preventive and Social Medicine: Including Biostatics. 12th edition, Jaypee Brothers Medical Publishers.
- 5. Lal Adarsh Pankaj Sunder (2011). Textbook of Community Medicine: Preventive and Social Medicine, CBS publisher.

References Books

- 1 Howard Waitzkin, Alina Pérez, Matt Anderson (2021). Social Medicine and the coming Transformation. First Edition. Routledge publishers.
- 2 GN Prabhakara (2010). Short Textbook of Preventive and Social Medicine. Second Edition. Jaypee publishers.

- Jerry M. Suls, Karina W. Davidson, Robert M. Kaplan (2010). Handbook of Health Psychology and Behavioral Medicine. Guilford Press.
- 4 Marie Eloïse Muller, Marie Muller, MarthieBezuidenhout, KarienJooste (2006). Health Care Service Management. Juta and Company Ltd.
- 5 Geoffrey Rose (2008).Rose's Strategy of Preventive Medicine: The Complete.OUP Oxford.

Web Resources

- 1 https://www.omicsonline.org/scholarly/social--preventive-medicine-journals-articles-ppts-list.php
- 2 https://www.teacheron.com/online-md_preventive_and_social_medicine-tutors
- 3 https://www.futurelearn.com
- 4 https://www.healthcare-management-degree.net
- 5 https://www.conestogac.on.health-care-administration-and-service-management

Course Code	PO1		PO2	PC	D3	PC)4	PO5	PO6	PO7
23UMBN11										
	PSO									
	1.a	1.b	2	3.a	3.b	4.a	4.b	5	6	7
CO1	2	2	1	-	-	1	-	-	-	-
CO2	2	-	1	-	1	-	-	2	1	1
CO3	2	2	-	1	-	2	1	-	-	-
CO4	2	2	1	-	2	1	1	1	-	1
CO5	2	2	1	-	1	-	-	-	1	-

Mrs. J.Jeya **Head of the Department** Mrs.A.Hemalatha

Course Designer



(Belonging to Virudhunagar Hindu Nadars)

An Autonomous Institution Affiliated to Madurai Kamaraj University, Madurai Re-accredited with 'A' Grade (3rd Cycle) by NAAC

VIRUDHUNAGAR - 626 001

B.Sc. MICROBIOLOGY

(2023 -2024 onwards)

Semester I		Hours/Wee	k: 2	
SEC-1	MICROBIAL TAXONOMY	Credits: 2		
Foundation Course	MICROBIAL TAXONOMY			
Course Code		Internal	External	
23UMBF11		25	75	

COURSE OUTCOMS

On Completion of the course, the students will be able to

- CO1: describe the standard rules governing diverse taxonomy with current classification of different microbial groups. [K1]
- CO2: outline the classification system and taxonomic strategies to arrange microorganisms from kingdom to species. [K1]
 - CO3: explain the kingdom concepts to learn major characteristic features of microscopic community in different ecosystems. [K2]
- CO4: Relate the nature of microorganisms according to the Various classification system of different microbes.. [K2]
- CO5: classify the Structural, genomic and nomenclature features of microorganisms. [K2]

UNIT I

Introduction to Microbial diversity –Binomial nomenclature – species concept – Kingdom, Division, Class, Order, Family, and Genus. Principles of Classification – Morphological, Physiological, Biochemical & Molecular basis of classification. (6 Hours)

UNIT II

Bacteria: Salient Features of Bacteria, Archea & Actinomycetes - Classification of bacteria – Bergey's Manual (upto family level)- General characteristics of *Escherichia coli, Staphylococcus*, *Methanogens & Streptomyces*.. (6 Hours)

UNIT - III

Algae : Salient features- Classification of algae by Fritsch – Structure and Reproduction of Chlamydomonas & Chlorella. (6 Hours)

UNIT - IV

Fungi: Salient features - Classification of fungi by Alexopoulos & Mims – Structure and Reproduction of *Penicillium*. Protozoa- Salient features - Classification of Protozoa – Life cycle of *Plasmodium* (6 Hours)

UNIT V

Viruses: Nomenclature and classification of viruses. Salient Features of Bacteriophages - T4, Plant viruses - TMV and animal viruses - HIV. (6 Hours)

TEXT BOOK

Prescott, Harley & Klein, (2008). *Microbiology*, 6th Edition. New York: The McGraw-Hill companies.

REFERENCE BOOKS

- 1. Maigan, M.T., Martinko J.M., & Parker, J., (2000). *Brock Biology of Microorganisms*, 9th edition. New Jersey: Prentice Hall.
- 2. Alexopoulos, C.J., & Mims, C.W., (1979). *Introductory Mycology*, 3rd edition, New York: Wiley publishers.
- 3. Stainer, R.Y., Ingraham, J.L., Wheelis, M.L.,&Paintor, P.R.,(1999). *General Microbiology*, London: McMillan Educational Ltd.
- 4. Bergey, D.H., John.G.,Holt, (1994). *Bergey's Manual of Determinative Bacteriology*, 9th edition. New York: Bergey's Manual Trust Publications.

Course Code	P	O	PO2	PO	D 3	PC)4	PO5	PO6	PO7
23UMBF11		1								
	PSO	PSO	PSO	PSO	PSO	PSO	PSO	PSO	PSO	PSO
	1.a	1.b	2	3.a	3.b	4.a	4.b	5	6	7
CO1	2	1	2	3	1	1	2	2	-	1
CO2	1	-	1	2	-	1	-	1	-	-
CO3	1	-	1	3	-	-	1	2	-	-
CO4	1	-	2	2	-	1	-	1	-	-
CO5	1	1	1	2	1	-	1	1	-	2

Mrs. J.Jeya **Head of the Department** Mrs.A.Hemalatha
Course Designer



(Belonging to Virudhunagar Hindu Nadars)
An Autonomous Institution Affiliated to Madurai Kamaraj University, Madurai
Re-accredited with 'A' Grade (3rd Cycle) by NAAC

VIRUDHUNAGAR - 626 001

B.Sc., Microbiology (2023-2024 onwards)

Semester II		Hours/Wee	k: 5
Core Course - 3	MICROBIAL PHYSIOLOGY AND METABOLISM	Credits: 5	
Course Code 23UMBC21		Internal 25	External 75

Course Outcomes:

- CO1 Describe microorganisms based on nutrition. (K1)
- CO2 Explain the concept of microbial growth and identify the factors affecting bacterial growth. (K2)
- CO3 Explain the methods of nutrient uptake. (K2)
- CO4 Develop anaerobic and aerobic energy production. (K3)
- CO5 Apply the process of bacterial photosynthesis and reproduction. (K3)

UNIT I

Physiology of microbial growth: Batch – continuous - synchronous cultures; Growth Curve and measurement method (turbidity, biomass, and cell count). Control of microbial growth. (15 Hours)

UNIT II

Nutrition requirements - Photoautotrophs, Photoorganotrophs, Chemolithotrophs (Ammonia, Nitrite, Sulfur, Hydrogen, Iron oxidizing Bacteria), Chemoorganotrophs. Nutrition transport mechanisms - Passive diffusion and Active transport. Factors affecting microbial growth. (15 Hours)

UNIT III

An overview of Metabolism - Embden Meyerhof Pathway, Entner-Doudoroff Pathway, Pentose Phosphate Pathway, Tricarboxylic Acid Cycle. Electron Transport Chain and Oxidative Phosphorylation. ATP synthesis. Fermentation-Homolactic Fermentation, Heterolactic Fermentation, Mixed Acid Fermentation, Butanediol Fermentation. (15 Hours)

UNIT IV

Photosynthesis - An Overview of chloroplast structure. Photosynthetic Pigments, Light Reaction-Cyclic and non-cyclic Photophosphorylation. Dark Reaction - Calvin Cycle.

(15 Hours)

UNIT V

Bacterial reproduction - Binary fission, Budding, Reproduction through conidia, cyst formation, endospore formation. Fungi asexual and sexual reproduction, Microalgae reproduction. Asexual and sexual reproduction of protozoa. (15 Hours)

Text Books

- Schlegal, H.G. (1993). General Microbiology., 7th Edition, Press syndicate of the University of Cambridge.
- 2 RajapandianK.(2010). Microbial Physiology, Chennai: PBS Book Enterprises India.
- 3 MeenaKumari. S. Microbial Physiology, Chennai 1st Edition MJP Publishers 2006.
- Dubey R.C. and Maheswari, S. (2003). A textbook of Microbiology, New Delhi: S. Chand & Co.
- S. Ram Reddy, S.M. Reddy (2008). Microbial Physiology. Anmol Publications Pvt Ltd

References Books

- Robert K. Poole (2004). Advances in Microbial Physiology, Elsevier Academic Press, New York, Volume 49.
- 2 Kim B.H., Gadd G.M. (2008). Bacterial Physiology and Metabolism. Cambridge University Press, Cambridge.
- Daniel R. Caldwell. (1995). Microbial Physiology & Metabolism Wm.C. Brown Communications, Inc. USA.
- Moat, A.G and J.W Foaster (1995). Microbial Physiology, 3rd edition. Wiley LISS, A John Wiley & Sons. Inc. Publications.
- BhanuShrivastava. (2011). Microbial Physiology and Metabolism: Study of Microbial Physiology and Metabolism. Lambert academic Publication.

Web Resources

- https://sites.google.com/site/microbial physiologyoddsem/teaching-contents
- 2 https://courses.lumenlearning.com/boundless-microbiology/chapter/microbial-Nutrition

- 3 https://onlinecourses.swayam2.ac.in/cec20 bt14/preview
- 4 http://web.iitd.ac.in/~amittal/2007_Addy_Enzymes_Chapter.pdf
- 5 <u>https://www..frontiersin.org.microbial-physiology-and-metabolism</u>

Course Code	PO	D1	PO2	PO	D3	PC)4	PO5	PO6	PO7
23UMBC21	200	200	200	200	200	200	200	200	200	200
	PSO									
	1.a	1.b	2	3.a	3.b	4.a	4.b	5	6	7
CO1	3	2	2	2	1	2	2	-	1	2
CO2	3	2	2	2	-	2	2	-	2	1
CO3	2	2	1	1	-	2	2	-	1	-
CO4	2	1	-	1	1	1	1	1	-	_
CO5	1	1	1	1	_	_	1	_	_	_

Mrs. J.Jeya **Head of the Department** Mrs. J.Jeya **Course Designer**



(Belonging to Virudhunagar Hindu Nadars)
An Autonomous Institution Affiliated to Madurai Kamaraj University, Madurai
Re-accredited with 'A' Grade (3rd Cycle) by NAAC

VIRUDHUNAGAR - 626 001

B.Sc. Microbiology (2023-2024 onwards)

Semester II		Hours/Week	:: 5
Core Course – 4 Practical-II	MICROBIAL PHYSIOLOGY AND METABOLISM PRACTICAL	Credits: 3	
Course Code 23UMBC21P		Internal 40	External 60

Course Outcomes:

- CO1 Discuss hanging drop, wet mount preparation, semi-solid agar, Craigie's tube method for motility observation. (K2)
- CO2 Explain Smear preparation, permanent specimen preparation, Capsular, and Acidfast staining for the identification of bacteria.(K2)
- CO3 Determine the antibiotic sensitivity testing: Disc diffusion test- quality control with standard strains. (K3)
- CO4 Demonstrate Micrometry to measure the size of yeast, fungal filaments and protozoa. (K3)
- CO5 Apply morphological, physiological, and biochemical methods for bacterial identification. (K3)

UNIT I

Motility demonstration: hanging drop, wet mount preparation, semi-solid agar, Craigie's tube method. Staining techniques: Smear preparation, permanent specimen preparation, Capsular, and Acid-fast staining. (15 Hours)

UNIT II

Direct counts – Direct cell count (Petroff-Hausser counting chamber), Turbidometry.

Viable count - pour plate, spread plate. Bacterial growth curve. (15 Hours)

UNIT III

Anaerobic culture methods. Antibiotic sensitivity testing: Disc diffusion test- quality control with standard strains. (15 Hours)

UNIT IV

Morphological variations in algae, fungi and protozoa. Micrometry: Demonstration of the size of yeast, fungal filaments and protozoa. (15 Hours)

UNIT V

Methods of bacterial identification- morphological, physiological, and biochemical methods - IMViC test, H₂S, TSI, Oxidase, catalase, urease test, and Carbohydrate fermentation test. Maintenance of pure culture, paraffin method, stab culture, maintenance of mold culture.

(15 Hours)

Text Books

- James G Cappucino and N. Sherman MB (1996). A lab manual Benjamin Cummins, New York.
- 2 Kannan. N (1996).Laboratory manual in General Microbiology. Palani Publications.
- 3 Sundararaj T (2005). Microbiology Lab Manual (1st edition) publications.
- Gunasekaran. P (2007). Laboratory manual in Microbiology. New age international publisher.
- Elsa Cooper (2018). Microbial Physiology: A Practical Approach. Callisto Reference publisher.

References Books

- DavidWhite., James Drummond., Clay Fuqua (2012) Physiology and Biochemistry of Prokaryotes. 4th Ed. Oxford University Press, New York.
- Robert K. Poole (2004). Advances in Microbial Physiology, Elsevier Academic Press, New York, Volume 49.
- Kim B.H., Gadd G.M. (2008). Bacterial Physiology and Metabolism. Cambridge University Press, Cambridge.
- Dawes, I.W and Sutherland L.W (1992). Microbial Physiology (2nd edition), Oxford Blackwell Scientific Publications.
- Moat, A.G and J.W Foaster, (1995). Microbial Physiology, 3rd edition. Wiley LISS, A John Wiley & Sons. Inc. Publications.

Web Resources

- 1 https://sites.google.com/site/microbial physiologyoddsem/teaching-contents
- 2 <u>https://courses.lumenlearning.com/boundless-microbiology/chapter/microbial-Nutrition</u>

- 3 <u>https://onlinecourses.swayam2.ac.in/cec20_bt14/preview</u>
- 4 https://www.studocu.com/microbial-physiology-practicals
- 5 https://www.agr.hokudai.ac.jp/microbial-physiology

Course Code	PO	D 1	PO2	PO	D 3	PC)4	PO5	PO6	PO7
23UMBC21P										
	PSO	PSO	PSO	PSO	PSO	PSO	PSO	PSO	PSO	PSO
	1.a	1.b	2	3.a	3.b	4.a	4.b	5	6	7
CO1	3	3	3	2	2	1	2	1	2	2
CO2	2	2	3	2	2	2	1	2	2	1
CO3	3	2	3	1	1	2	2	1	1	2
CO4	3	2	2	2	1	2	2	2	-	2
CO5	2	2	2	2	2	2	2	2	1	2

Mrs. J.Jeya **Head of the Department** Mrs.M.M.Fatima mansoora **Course Designer**



(Belonging to Virudhunagar Hindu Nadars)

An Autonomous Institution Affiliated to Madurai Kamaraj University, Madurai Re-accredited with 'A' Grade (3rd Cycle) by NAAC

VIRUDHUNAGAR - 626 001

B.Sc., Microbiology (2023-2024 onwards)

Semester II		Hours/Week	:: 4
Elective Course	BIO	Credits: 4	
Course Code 23UMBA21	INSTRUMENTATION	Internal 25	External 75

Course Outcomes:

- CO1 Relate the facts, ideas and need of equipment's in the field of molecular analysis (K1)
- CO2 Explain the theoretical skills behind the usage of biomedical instruments (K2)
- CO3 Understand the basic principles and types of analytical techniques in medical diagnosis

(K2)

- CO4 Apply the knowledge about the applications of radioactivity and its measurements in biomolecules identification, separation as well as imaging techniques (K3)
- CO5 Compare the efficacy and make use of modern techniques to rectify the problem in an efficient way (K3)

UNIT I

Basic instruments: pH meter, Centrifuge- Preparative, Analytical and Ultra, Laminar Air Flow, Autoclave, Hot Air Oven and Incubator. Buffers- Phosphate, Acetate, TE, TAE. Biological importance of buffers. (12 Hours)

UNIT II

Spectroscopic Techniques: Colorimeter, Ultraviolet and visible, Infrared and Mass Spectroscopy. (12 Hours)

UNIT III

Chromatographic and Electrophoresis Techniques: Chromatographic Techniques: Paper, Thin Layer and Column. Electrophoresis Techniques: AGE, PAGE

(12 Hours)

UNIT IV

Imaging techniques: Principle, Instrumentation and application of ECG, EEG, EMG, MRI, CT and PET scan radioisotopes. (12 Hours)

UNIT V

Fluorescence and radiation based techniques: Spectrofluorimeter, Flame photometer, Scintillation counter, Geiger Muller counter, Autoradiography. (12 Hours)

Text Books

- 1. Palanivelu, P., (2004). Analytical Biochemistry & Separation Techniques, 4th edition Madurai: 21st Century Publication.
- 2 Jayaraman J (2011). Laboratory Manual in Biochemistry, 2nd Edition. Wiley Eastern Ltd., New Delhi.
- Weerakumari, L (2009).Bioinstrumentation- 5 th Edition -.MJP publishers.
- 4 Upadhyay, Upadhyay and Nath (2002). Biophysical chemistry Principles and techniques 3rd Edition. Himalaya publishing home.
- 5 Chatwal G and Anand (1989). Instrumental Methods of Chemical Analysis. S.Himalaya Publishing House, Mumbai.

References Books

- Ponmurugan. P and Gangathara PB (2012). Biotechniques.1st Edition. MJP publishers.
- 2 Rodney.F.Boyer (2000). Modern Experimental Biochemistry, 3rd Edition. Pearson Publication.
- 3 Skoog A., WestM (2014). Principles of Instrumental Analysis 14th Edition W.B.Saunders Co., Philadephia.
- 4 N. Gurumani. (2006). Research Methodology for biological sciences- 1st Edition MJP Publishers.
- Wilson K, and Walker J (2010). Principles and Techniques of Biochemistry and Molecular Biology.7th Edition. Cambridge University Press.
- Webster, J.G. (2004). Bioinstrumentation- 4th Edition John Wiley & Sons (Asia) Pvt. Ltd, Singapore.

Web Resources

- 1 http://www.biologydiscussion.com/biochemistry/centrifugation/centrifugeintroduction-types- uses-and-other-details-with-diagram/12489
- 2 https://www.watelectrical.com/biosensors-types-its-working-andapplications/
- 3 http://www.wikiscales.com/articles/electronic-analytical-balance/ Page 24 of 75
- 4 https://study.com/academy/lesson/what-is-chromatography-definition-typesuses.html
- 5 http://www.rsc.org/learn-chemistry/collections/spectroscopy/introduction

Course Code	PC) 1	PO2	P	O3	PO	D4	PO5	PO6	PO7
23UMBA21	PSO	PSO	PSO	PSO	PSO	PSO	PSO	PSO	PSO	PSO
	1.a	1.b	2	3.a	3.b	4.a	4.b	5	6	7
CO1	2	2	2	1	2	1	2	-	1	3
CO2	1	2	1	1	2	-	1	-	2	3
CO3	1	2	1	1	1	2	-	2	-	3
CO4	2	1	2	1	-	3	3	-	-	3
CO5	2	2	2	1	-	-	1	1	2	3

Mrs. J.Jeya **Head of the Department** Ms.M.Vijayalakshmi **Course Designer**



(Belonging to Virudhunagar Hindu Nadars)
An Autonomous Institution Affiliated to Madurai Kamaraj University, Madurai
Re-accredited with 'A' Grade (3rd Cycle) by NAAC

VIRUDHUNAGAR - 626 001

B.Sc., Microbiology (2023-2024 onwards)

Semester II		Hours/Week	:: 2
NME-2	Nutrition & Health Hygiene	Credits: 2	
Course Code 23UMBN21		Internal 25	External 75

Course Outcomes:

CO1	Identify	the im	portance o	of nutrition	for a	healthy	ı life ((K1))
-----	----------	--------	------------	--------------	-------	---------	----------	------	---

CO2 Describe the nutrition for life cycle (K1)

CO3 Outline the health care programmes of India (K2)

CO4 Explain the importance of community and personal health (K2)

CO5 Build awareness on community health and hygiene (K3)

UNIT I

Nutrition – definition, importance, Good nutrition, and mal nutrition; Balanced Diet: Basics of Meal Planning. Carbohydrates, Lipids, Proteins and Vitamins –functions, dietary sources, effects of deficiency. Macro and micro minerals –functions, effects of deficiency; food sources of Calcium, Potassium, and Sodium; food sources of Iron, Iodine, and Zinc. Importance of water–functions, sources, requirements and effects of deficiency (6 Hours)

UNIT II

Nutrition for Life Cycle: Balanced diet - Normal, Pregnant, lactating women, Infancy, young children Adolescents, Adults, and the Elderly; Diet Chart; Nutritive value of Indian foods.

(6 Hours)

UNIT III

Improper diets: Definition, Identification, Signs and Symptoms - malnutrition, undernutrition, over-nutrition, Protein Energy Malnutrition, obesity; Nutritional Disease and Disorder - hypertension, diabetes, anemia, osteomalacia, cardiovascular disease. (6 Hours)

UNIT IV

Health - Determinants of health, Key Health Indicators, Environment health & Public health; Health-Education: Principles and Strategies. Health Policy & Health Organizations: Health Indicators and National Health Policy of Govt. of India; Functioning of various nutrition and health organizations in India. (6 Hours)

UNIT V

Hygiene – Definition; Personal, Community, Medical and Culinary hygiene; WASH (Water, Sanitation and Hygiene) programme. Rural Community Health: Village health sanitation & Nutritional committee. Community & Personal Hygiene: Environmental Sanitation and Sanitation in Public places. (6 Hours)

Text Books

- 1. Bamji, M.S., K. Krishnaswamy& G.N.V. Brahmam (2009) Textbook of Human Nutrition(3rd edition) Oxford and IBH Publishing Co. Pvt. Ltd., New Delhi
- 2. Swaminathan (1995)Food &Nutrition(Vol I, Second Edition) The Bangalore Printing
 - &Publishing Co Ltd., , Bangalore
- 3 SK. Haldar(2022). Occupational Health and Hygiene in Industry. CBS Publishers.
- 4 Acharya, Sankar Kr, Rama Das, Minati Sen (2021). Health Hygiene and Nutrition Perception and Practices. Satish Serial Publishing House
- 5 Dass (2021). Public Health and Hygiene, Notion Press

References Books

- 1 VijayaKhader (2000)Food, nutrition & health, Kalyan Publishers, New Delhi
- 2 Srilakshmi, B., (2010)Food Science, (5th Edition) New Age International Ltd., New Delhi
- Arvind Kumar Goel (2005). A College Textbook of Health & Hygiene, ABD Publishers
- 4 Sharma D. (2015). Textbook on Food Science and Human Nutrition. Daya Publishing House.
- 5 Revilla M. K. F., Titchenal A. and Draper J. (2020). Human Nutrition. University of Hawaii, Mānoa.

Web Resources

- National Rural Health Scheme:
 https://nhm.gov.in/index1.php?lang=1&level=1&sublinkid=969&lid=49
- 2 National Urban Health Scheme: https://nhm.gov.in/index1.php?lang=1&level=1&sublinkid=970&lid=137
- 3 Village health sanitation & Nutritional committee
 https://nhm.gov.in/index1.php?lang=1&level=1&sublinkid=149&lid=225
- 4 Health Impact Assessment https://www.who.int/hia/about/faq/en/
- 5 Healthy Living https://www.nhp.gov.in/healthylivingViewall

Course Code	PC	D 1	PO2	PO	D3	PC)4	PO5	PO6	PO7
23UMBN21	PSO	PSO	PSO	PSO	PSO	PSO	PSO	PSO	PSO	PSO
	1.a	1.b	2	3.a	3.b	4.a	4.b	5	6	7
CO1	3	2	2	-	3	2	2	2	1	3
CO2	2	1	2	2	3	2	2	2	-	3
CO3	2	1	1	1	3	2	2	2	-	3
CO4	2	2	2	-	3	3	1	-	1	3
CO5	3	1	2	-	3	3	2	-	-	3

Mrs. J.Jeya **Head of the Department** Mrs.A.Hemalatha **Course Designer**



(Belonging to Virudhunagar Hindu Nadars)

An Autonomous Institution Affiliated to Madurai Kamaraj University, Madurai Re-accredited with 'A' Grade (3rd Cycle) by NAAC

VIRUDHUNAGAR - 626 001

B.Sc., Microbiology (2023-2024 onwards)

Semester II		Hours/Week	x: 2
SEC-2	SERICULTURE	Credits: 2	
Course Code 23UMBS21	SERROCETORE	Internal 25	External 75

Course Outcomes:

- CO1 Discuss the overall aspects of Sericulture and the biology and varieties of mulberry plant. Creates awareness among students about the economic importance and suitability of Sericulture in Indian conditions. (K1)
- CO2 Examine the lifecycle of silk worm and its important. (K1)
- CO3 Explain common diseases of silkworm encountered during rearing, sources of infection, disease symptoms, pre-disposing factors and their management practices. (K2)
- CO4 Describe the cultivation of mulberry, maintenance of the farm, seed technology, silkworm rearing, post cocoon techniques like stifling, reeling, and utilization of by-products. (K2)
- CO5

 Competent to transfer the knowledge and technical skills to the Seri-farmers.

 Analyze the importance of sericulture in entrepreneurship development and emerge as potential entrepreneur. (K3)

UNIT I

General introduction to Sericulture, its distribution in India. Botanical distribution and taxonomical characters of mulberry varieties and species. Biology of Mulberry plant and Mulberry crop cultivation and protection. (6 Hours)

UNIT II

Silkworm- biology-morphology of silkworm. Life cycle of silkworm- egg, larva, pupa, and moth. (6 Hours)

UNIT III

Silkworm pathology: Introduction to Parasitism, Commensalism, Symbiosis and Parasite relationship - Mulberry Silkworm Diseases: Introduction, types, Pebrine, Grasserie, Muscardine, Flacherie, Symptoms and Pathogens, Mode of Infection, Prevention and Control - Non – mulberry silkworm diseases: Pebrine, Bacterial and viral diseases. Brief Account of Pests and Predators of Silkworms, Nature of damage and control measures. (6 Hours)

UNIT IV

Rearing of silkworm. Cocoon assessment and processing technologies. Value added products of mulberry and silkworms. (6 Hours)

UNIT V

Entrepreneurship and rural development in sericulture:Planning for EDP, Project formulation, Marketing, Insectary facilities and equipments: Location, building specification, air conditioning and environmental control, furnishings and equipment, sanitation and equipment, subsidiary facilities. (6 Hours)

Text Books

- Ganga, G. and Sulochana Chetty (2010). Introduction to Sericulture,, J., Oxford and IBH Pub. Co. Pvt. Ltd., New Delhi.
- 2 Dr. R. K. Rajan&Dr. M. T. Himantharaj(2005). Silkworm Rearing Technology, Central Silk Board, Bangalore.
- Dandin S B, Jayant Jayaswal and Giridhar K (2010). Handbook of Sericulture technologies, Central Silk Board, Bangalore.
- 4 M. C. Devaiah, K. C. Narayanaswamy and V. G. Maribashetty(2010). Advances in Mulberry Sericulture,,CVG Publications, Bangalore
- 5 T.V.SatheandJadhav.A.D.(2021). Sericulture and Pest Management,
 Daya Publishing House.

References Books

- S. Morohoshi (2001). Development Physiology of Silkworms 2nd Edition, Oxford & IBH Publishing Co. Pvt. Ltd. New Delhi
- 2 Hamamura, Y (2001). Silkworm rearing on Artificial Diet. Oxford & IBH publishing Co., Pvt. Ltd. NewDelhi.
- 3 M.Johnson, M.Kesary (2019). Sericulture, 5th. Edition. Saras Publications.
- 4 Manisha Bhattacharyya (2019). **Economics of Sericulture, Rajesh Publications.**
- Muzafar Ahmad Bhat, Suraksha Chanotra, Zafar Iqbal Buhroo, Abdul Aziz and Mohd. Azam (2020). A Textbook on Entrepreneurship Development

 Programme in Sericulture, IP Innovative Publication.

Web Resources

- 1 https://egyankosh.ac.in bitstream
- 2 https://archive.org details > SericultureHandbook
- 3 https://www.academic.oup.com
- 4 https://www.sericulture.karnataka.gov.in
- 5 https://www.silks.csb.gov.in

Course Code 23UMBS21	PC	D 1	PO2	PC	D3	PC) 4	PO5	PO6	PO7
2301111521	PSO	PSO	PSO	PSO	PSO	PSO	PSO	PSO	PSO	PSO
	1.a	1.b	2	3.a	3.b	4.a	4.b	5	6	7
CO1	3	2	1	-	2	3	2	3	2	3
CO2	2	1	2	-	1	2	2	3	1	2
CO3	3	1	2	1	2	2	1	3	1	2
CO4	1	-	1	-	-	1	-	-	2	3
CO5	-	2	2	1	1	2	-	3	2	3

Mrs. J.Jeya **Head of the Department** Mrs.A.Hemalatha Course Designer