

V.V.VANNIAPERUMAL COLLEGE FOR WOMEN

(Belonging to Virudhunagar Hindu Nadars) An Autonomous Institution Affiliated to Madurai Kamaraj University, Madurai Reaccredited with 'A++' Grade (4th Cycle) by NAAC VIRUDHUNAGAR Quality Education with Wisdom and Values

OUTCOME BASED EDUCATION WITH CHOICE BASED CREDIT SYSTEM REGULATIONS AND SYLLABUS (with effect from Academic Year 2025- 2026)

V.V.Vanniaperumal College for Women, Virudhunagar, established in 1962, offers 13 UG Programmes (Aided), 13 UG Programmes (SF), 13 PG Programmes and 6 Ph.D. Programmes. The curricula for all these Programmes, except Ph.D. Programmes, have been framed as per the guidelines given by the University Grants Commission (UGC) & Tamil Nadu State Council for Higher Education (TANSCHE) under Choice Based Credit System (CBCS) and the guidelines for Outcome Based Education (OBE).

The Departments of Commerce, English, History, Mathematics, Biochemistry and Tamil upgraded as Research Centres offer Ph.D. Programmes as per the norms and regulations of Madurai Kamaraj University, Madurai and do not come under the purview of CBCS.

A. CHOICE BASED CREDIT SYSTEM (CBCS)

The CBCS provides an opportunity for the students to choose Courses from the prescribed Courses. The CBCS is followed as per the guidelines formulated by the UGC. The performance of students is evaluated based on the uniform grading system. Computation of the Cumulative Grade Point Average (CGPA) is made to ensure uniformity in evaluation system.

List of Programm	List of Programmes in which CBCS/Elective Course System is implemented						
UG PROGRAMMES							
Arts & Humanities	:	History (E.M. & T.M.), English, Tamil					
Physical & Life Sciences	:	Mathematics, Zoology, Chemistry, Physics, Biochemistry, Home					
		Science - Nutrition and Dietetics, Costume Design and Fashion,					
		Microbiology, Biotechnology, Computer Science, Information					
		Technology, Data Science, Computer Applications and Computer					
		Applications - Graphic Design					
Commerce & Management	:	Commerce, Commerce (Computer Applications),					
		Commerce (Professional Accounting),					
		Business Administration					

20th Academic Council Meeting 30.05.2025

PG PROGRAMMES

Arts & Humanities	:	History, English, Tamil
Physical & Life Sciences :		Mathematics, Physics, Chemistry, Biochemistry,
		Home Science - Nutrition and Dietetics, Biotechnology,
		Computer Science and Computer Applications (MCA) *
Commerce & Management	:	Commerce, Business Administration (MBA) *
		* AICTE approved Programmes

OUTLINE OF CHOICE BASED CREDIT SYSTEM – UG

- 1. Core Courses
- 2. Elective Courses
 - Generic Elective Courses
 - Discipline Specific Elective Courses (DSEC)
 - Non Major Elective Courses (NMEC)
- 3. Skill Enhancement Courses (SEC)
- 4. Environmental Studies (EVS)
- 5. Value Education
- 6. Self Study Courses (Online)
- 7. Extra Credit Courses (Self Study Courses) (Optional)

List of Non Major Elective Courses (NME) (2023-2024 onwards)

UG PROGRAMMES

Name of the Course	Course Code	Semester	Department
Introduction to Tourism	23UHIN11	Ι	History(EM)
Indian Constitution	23UHIN21	II	History(EM)
சுற்றுலா ஓர் அறிமுகம்	23UHIN11	Ι	History (TM)
இந்திய அரசியலமைப்பு	23UHIN21	II	History(TM)
Popular Literature and Culture	23UENN11	Ι	English
English for Professions	23UENN21	Π	
பேச்சுக்கலைத்திறன்	23UTAN11	Ι	Tamil
பயன்முறைத் தமிழ்	23UTAN21	II	
Practical Banking	23UCON11	Ι	Commerce (Aided)
Basic Accounting Principles	23UCON22	II	
Financial Literacy-I	23UCON12	Ι	Commerce (SF)
Financial Literacy -II	23UCON21	II	
Self-Employment and Startup Business	23UCCN11	Ι	Commerce CA (SF)
Fundamentals of Marketing	23UCCN21	II	

Women Protection Laws	23UCPN11	Ι	Commerce (Professional
Basic Labour Laws	23UCPN21	П	Accounting)
Basics of Event Management	23UBAN11	Ι	Business Administration
Business Management	23UBAN21	II	
Quantitative Aptitude I	23UMTN11	Ι	Mathematics
Quantitative Aptitude II	23UMTN21	II	
Physics for Everyday life -I	23UPHN11	Ι	Physics
Physics for Everyday life -II	23UPHN21	II	
Food Chemistry	23UCHN11	Ι	Chemistry
Drugs and Natural Products	23UCHN21	II	
Ornamental fish farming and Management	23UZYN11	Ι	Zoology
Biocomposting for Entrepreneurship	23UZYN21	II	
Foundations of Baking and Confectionery	23UHSN11	Ι	Home Science – Nutrition
Basic Nutrition and Dietetics	23UHSN21	II	and Dietetics
Nutrition and Health	23UBCN11	Ι	Biochemistry
Life Style Diseases	23UBCN21	II	
Social and Preventive Medicine	23UMBN11	Ι	Microbiology
Nutrition & Health Hygiene	23UMBN21	II	
Herbal Medicine	23UBON11	Ι	Biotechnology
Organic farming and Health Management	23UBON21	П	
Basics of Fashion	23UCFN11	Ι	Costume Design And
Interior Designing	23UCFN21	II	Fashion
Office Automation	23UCSN11	Ι	Computer Science
Introduction to Internet and HTML 5	23UCSN21	II	
Office Automation	23UITN11	Ι	Information Technology
Introduction to HTML	23UITN21	II	
Introduction to HTML	23UCAN11	Ι	Computer Applications
Fundamentals of Computers	23UCAN21	II	
Introduction to HTML	23UGDN11	Ι	Computer Applications -
Fundamentals of Computers	23UGDN21	II	Graphic Design
Organic Farming	23UBYN11	Ι	
Nursery and Landscaping	23UBYN12		Botany
Mushroom Cultivation	23UBYN21	П	
Medicinal Botany	23UBYN22		
Cadet Corps for Career Development I	23UNCN11	Ι	National Cadet Corps
Cadet Corps for Career Development II	23UNCN21	II	

B. OUTCOME BASED EDUCATION (OBE) FRAMEWORK

The core philosophy of Outcome Based Education rests in employing a student - centric learning approach to measure the performance of students based on a set of pre-determined outcomes. The significant advantage of OBE is that it enables a revamp of the curriculum based on the learning outcomes, upgrade of academic resources, quality enhancement in research and integration of technology in the teaching – learning process. It also helps in bringing clarity among students as to what is expected of them after completion of the Programme in general

and the Course in particular. The OBE directs the teachers to channelize their teaching methodologies and evaluation strategies to attain the PEOs and fulfill the Vision and Mission of the Institution.

Vision of the Institution

The founding vision of the Institution is to impart Quality Education to the rural womenfolk and to empower them with knowledge and leadership quality.

Mission of the Institution

The mission of the Institution is to impart liberal education committed to quality and excellence. Its quest is to mould learners into globally competent individuals instilling in them lifeoriented skills, personal integrity, leadership qualities and service mindedness.

B.1 Programme Educational Objectives, Programme Outcomes and Programme Specific Outcomes

It is imperative for the institution to set the Programme Educational Objectives (PEOs), Programme Outcomes (POs) and Course Outcomes (COs), consistent with its Vision and Mission statements. The PEOs and the POs should be driven by the mission of the institution and should provide distinctive paths to achieve the stated goals. The PEOs for each Programme have to fulfill the Vision and Mission of the Department offering the Programme.

Vision of the Department of Biotechnology

To educate rural women students in the field of research and academics with excellent state-ofart Biotechnological skills to serve for the benefit of mankind

Mission of the Department of Biotechnology

To impart quality education in Biotechnology to the students with sound disciplinary knowledge To become competent Biotechnologists who will be able to apply the basic principles and techniques of life sciences to solve a wide array of problems to facilitate human welfare in various fields such as health, agriculture and industry with socio-ethical consideration

B.1.1 Programme Educational Objectives (PEOs)

PEOs are broad statements that describe the career and professional achievements that the Programme is preparing the graduates to achieve within the first few years after graduation. PEOs are framed for each Programme and should be consistent with the mission of the Institution.

Programme Educational Objectives (PEOs) of B.Sc. Biotechnology Programme

The students will be able to

- To acquire knowledge and sound understanding of concepts in various branches of
 Biotechnology and exhibit their abilities and skills leading to become competent professionals
- To employ their knowledge and technical skills in their profession for problem solving
- To sustain the standards of the profession concerned with ethical consideration

Key Components of the Mission Statement	PEO1	PEO2	PEO3
conceptual knowledge			-
Problem solving			-
socio-ethical consideration	-		

B.1.2 Programme Outcomes (POs)

POs shall be based on Graduate Attributes (GAs) of the Programme. The GAs are the attributes expected of a graduate from a Programme in terms of knowledge, skills, attitude and values. The Graduate Attributes include Disciplinary Knowledge, Communication Skills, Critical Thinking, Problem Solving, Analytical Reasoning, Research Related Skills, Co- operation/Team Work, Scientific Reasoning, Reflective Thinking, Information/Digital Literacy, Multicultural Competence, Moral and Ethical Awareness/Reasoning, Leadership Qualities and Lifelong Learning.

On successful completion of the Programme, the students will be able to

- apply effectively the acquired knowledge and skill in the field of Arts, Physical Science, Life Science, Computer Science, Commerce and Management for higher studies and employment. (*Disciplinary Knowledge*)
- 2 articulate innovative thoughts and ideas proficiently in both in spoken and written forms. (*Communication Skills*)
- 3 identify, formulate and solve problems in real life situations scientifically / systematically by adapting updated skills in using modern tools and techniques. (*Scientific Reasoning and Problem Solving*)
- 4 critically analyse, synthesize and evaluate data, theories and ideas to provide valid suggestions through assignments, case studies, Internship and projects for the fullfillment of the local, national and global developmental needs. (*Critical Thinking and Analytical Reasoning*)
- 5 use ICT in a variety of self-directed lifelong learning activities to face career challenges in the changing environment. (*Digital Literacy, Self directed and Lifelong Learning*)

- 6 self-manage and function efficiently as a member or a leader in diverse teams in a multicultural society for nation building. (*Co-operation/Team Work and Multicultural Competence*)
- 7 uphold the imbibed ethical and moral values in personal, professional and social life for sustainable environment. (*Moral and Ethical Awareness*)

B.1.3 Programme Specific Outcomes (PSOs)

Based on the Programme Outcomes, Programme Specific Outcomes are framed for each UG Programme. Programme Specific Outcomes denote what the students would be able to do at the time of graduation. They are Programme specific. It is mandatory that each PO should be mapped to the respective PSO.

On completion of B.Sc. Biotechnology Programme, the students will be able to

PO1: Disciplinary knowledge

PSO1a: Apply the knowledge on fundamental concepts of life sciences such as Biochemistry, Microbiology, Genetics and Molecular biology and its related courses in higher studies.**PSO1b**: Understand the principles and handling of various instruments used in Biochemistry, Microbiology and chemistry laboratory and to equip the practical skills in Biotechnology

PO2: Communication Skills.

PSO2: Explain various concepts and processes of Biological sciences both in verbal and written form and illustrate the techniques related to Biotechnology.

PO3: Scientific Reasoning and Problem Solving

PSO3a: apply their theoretical knowledge and transferable skills to identify and solve problems in day today life

PSO3b: Employ interdisciplinary knowledge to provide better solutions and new ideas in various branches of Biotechnology innovatively to work in a biotechnology laboratory or in an industry.

PO4: Critical thinking and Analytical Reasoning

PSO4a: critically think and apply the concepts in life sciences in identifying the problems which can be addressed through Biotechnology to become an entrepreneur **PSO4b:** Analyse the organization of plant, animal and microbes from cellular level upto genome level and their inter relationship to carry out various research and development activities

PO5: Digital Literacy, Self - directed and Lifelong learning

PSO5: Make use of modern ICT tools and to adapt to the technological advancements in the emerging areas of Biotechnology.

PO6: Cooperation / Team Work and Multi-Cultural Competence

PSO6: Work effectively as a member or leader of a team in institution, industry, society through the acquired skills from paper presentation, Industrial visit and Internship programme.

PO7: Moral and Ethical awareness

PSO7: Understand the IPR, ethics in life science and adapting ecofriendly techniques for sustainable development.

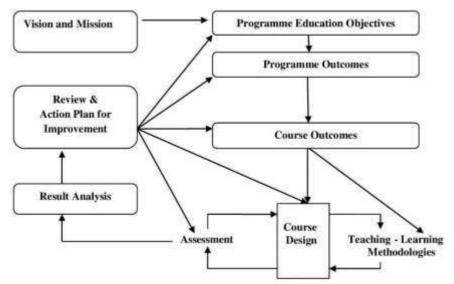
PO-PEO Mapping Matrix

Attainment of PEOs can be measured by a PO-PEO matrix. PEOs should evolve through constant feedback from alumnae, students, industry, management, *etc*. It is mandatory that each PEO should be mapped to at least one of the POs.

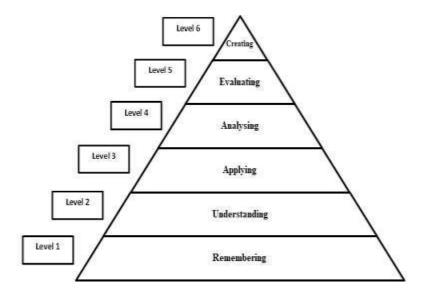
PEOs	PEO1	PEO2	PEO3
POs/PSOs			
PO1/PSO1.a	-	\checkmark	✓
PO1/PSO1.b	~	\checkmark	~
PO2/PSO2.a	~	\checkmark	-
PO2/PSO2.b	~	\checkmark	-
PO3/PSO3	_	✓	~
PO4/PSO4.a	-	~	~
PO4/PSO4.b	~	\checkmark	-
PO5/PSO5	✓	\checkmark	-
PO6/PSO6	-	\checkmark	~
PO7/PSO7	-	-	~

B.1.4 Course Outcomes (COs)

Course Outcomes are narrow statements restricted to the Course contents given in five units. Course Outcomes describe what students would be capable of, after learning the contents of the Course. They reflect the level of knowledge gained, skills acquired and attributes developed by the students after learning of Course contents. COs are measurable, attainable and manageable in number. COs contribute to attain POs in such a way that each CO addresses at least one of the POs and also each PO is reasonably addressed by adequate number of COs.



It is important to determine the methods of assessment. A comprehensive assessment strategy may be outlined using the revised Bloom's Taxonomy levels.



BLOOM'S TAXONOMY

CO – PO Mapping of Courses

After framing the CO statements, the COs framed for each Course is mapped with POs based on the relationship that exists between them. The COs which are not related to any of the POs is indicated with (-), signifying Nil. Measurement Mapping is based on Four Points Scale [High (H), Medium (M), Low (L) and Nil (-)]. For calculating weighted percentage of contribution of each Course in the attainment of the respective POs, the weights assigned for H, M and L are 3, 2and 1 respectively

CO-PO/PSO Mapping Table (Course Articulation Matrix)

Os PO1/	/ PO2 /	PO3/	PO4/	PO5/	PO6/	PO7 /
PSO1	PSO2	PSO3	PSO4	PSO5	PSO6	PSO7

ELIGIBILITY FOR ADMISSION

The candidate should have passed the Higher Secondary Examination conducted by the Board of Higher Secondary Education, Tamil Nadu or any other equivalent examination accepted by the Academic Council with Biology as one of the subjects in Higher Secondary Course.

DURATION OF THE PROGRAMME

The candidates shall undergo the prescribed Programme of study for a period of three academic years (six semesters).

MEDIUM OF INSTRUCTION

English

COURSES OFFERED

Part I	:	Tamil/Hindi Course
Part II	:	English
Part III	:	Core Courses
		Elective Courses
		Generic Elective Courses
		Discipline Specific Elective Courses
	-	Self Study Course - online
Part IV	:	Skill Enhancement Courses (SEC)
		Elective Courses (NMEC)
		Environmental Studies
		Value Education
		Field Project/Internship
		Self Study Course - online
Part V	:	National Service Scheme/ Physical Education/ Youth Red Cross
		Society/ Red Ribbon Club/ Science Forum/ Eco Club/ Library and
		Information Science/ Consumer Club/ Health and Fitness Club/
		National Cadet Corps/ Rotaract Club

B.2 EVALUATION SCHEME

B.2.1. PART II

Components	Internal Assessment Marks	Summative Examination Marks	Total Marks
Theory	15	60	100
Practical	5	15	
Assignment	5	-	

Three Periodic Tests - Average of the best two will be considered

B.2.2. Part I & PART III - Core Courses, Elective Courses (Generic, DSEC)

Components	Internal Assessment	External Examination	Total
	Marks	Marks	Marks
Theory	25	75	100

Marks

15

5

5

25

:

:

:

:

INTERNAL ASSESSMENT Distribution of Marks Theory Mode of Evaluation Periodic Test Assignment K3 Level Quiz K1 Level Total Three Periodic Tests - Average of

 Three Periodic Tests
 - Average of the best two will be considered

Two Assignments- Better of the two will be considered

Three Quiz Tests - Best of the three will be considered

Practical

Mode of Evaluation	Marks		
Practical Test*	:	30	
Record & Performance	:	10	
Total	:	40	

*Average of the two Practical Tests will be considered

Duration: 2 Hours Question Pattern for Internal Tests Types of No. of Total Q. No. No. of Marks Question Section Questions **Ouestions** for each Marks to be answered Question 1 - 4 А Multiple Choice 4 4 1 4 В Internal Choice -5-6 3 3 7 21 Either ... or Type С 8 - 9 Internal Choice -2 2 10 20 Either... or Type 45* Total

*The total marks obtained in the Periodic Test will be calculated for 15 marks

SUMMATIVE EXAMINATION Question Pattern

Duration: 3 Hours

Section	Questions No.	Types of Question	No. of Questions	No. of Questions to be answered	Marks for each Question	Total Marks
А	1 -10	Multiple Choice	10	10	1	10
В	11 - 15	Internal Choice – Eitheror Type	5	5	7	35
С	16 - 18	Internal Choice – Either or Type	3	3	10	30
					Total	75

PROJECT

Assessment by Internal Examiner Only Internal Assessment Distribution of Marks Mode of Evaluation

Mode of Evaluation	:	Marks
Project work and Report	:	60
Presentation and Viva –Voce	:	40
Total	:	100

B.2.3 PART IV - Skill Enhancement Courses, Non Major Elective Courses and Foundation Course

B.2.3.1 FOUNDATATION COURSE

INTERNAL ASSESSMENT Distribution of Marks

Theory			
Mode of Evaluation			Marks
Periodic Test		:	15
Assignment	K2 Level	:	5
Quiz	K1 Level	:	5
Total	· · ·	:	25

Three Periodic Tests - Average of the best two will be considered

- Two Assignments Better of the two will be considered
- Three Quiz Tests Best of the three will be considered

Question Pattern for Periodic Tests

Duration: 1 Hour

Section	Q.No.	Types of Question	No. of Questions	No. of Questions to be answered	Marks for each Question	Total Marks
A	1 - 3	Internal Choice - Eitheror Type	3	3	5	15
В	4	Internal Choice – Eitheror Type	1	1	10	10
		Total				

*The total marks obtained in the Periodic Test will be calculated for 15 marks

SUMMATIVE EXAMINATION

Mode of Evaluation		Marks
Summative Examination	:	50
Online Quiz	:	25
(Multiple Choice Questions - K2 Level)		
Total	:	75

Question Pattern

Duration: 2 Hours

Section	Q.No.	Types of Question	No. of Questions	No. of Questions to be answered	Marks for each Question	Total Marks
A	1 - 5	Internal Choice - Either or Type	5	5	6	30
В	6 - 7	Internal Choice – Either or Type	2	2	10	20
	Total	•		•	•	50

B.2.3.2 Skill Enhancement Course - Entrepreneurial skills

INTERNAL ASSESSMENT ONLY Distribution of Marks

Mode of Evaluation		Marks
Periodic Test	:	15
Assignment	:	5
Quiz	:	5
Model Examinations	:	60
Online Quiz(Multiple Choice Questions - K2 Level)	:	15
Total	:	100

Curriculum for B.Sc. Biotechnology **Duration: 1 Hour**

Question Pattern for Periodic Tests

Section	Types of Question	No. of Questions	No. of Questions to be answered	Marks for each Question	Total Marks
A Q. No.(1- 3)	Internal Choice – Either Or Type	3	3	6	18
B Q. No.(4)	Internal Choice – Either Or Type	1	1	12	12
Total				·	30

*The total marks obtained in the Periodic Test will be calculated for 15 marks

Two Periodic Tests - Better of the two will be considered

Two Assignments - Better of the two will be considered

Two Quiz Tests - Better of the two will be considered

Question Pattern for Model Examination

Types of No. of No. of Marks for Total Section Question Questions **Questions to** each Question Marks be answered Internal Choice -Α 5 5 6 30 Q. No.(1-5) Either Or Type Internal Choice -В 3 3 10 30 Q. No.(6-8) Either Or Type 60 Total

B.2.3.3 Skill Enhancement Courses/ Non Major Elective Courses INTERNAL ASSESSMENT

Distribution of Marks

Theory

Mode of Evaluation			Marks
Periodic Test		:	15
Assignment	K3 Level	:	5
Quiz	K2 Level	:	5
Total		:	25

Three Periodic Tests - Average of the best two will be considered

Two Assignments - Better of the two will be considered

Three Quiz Tests - Best of the three will be considered

Question Pattern for Periodic Tests

Q.No. **Types of Question** No. of Marks Total No. of Section Questions **Ouestions to** for each Marks be answered Question 1 - 3 Internal Choice -А 3 3 5 15 Either ... or Type 4 В Internal Choice -1 1 10 10 Either ... or Type 25* Total

*The total marks obtained in the Periodic Test will be calculated for 15 marks

Duration: 1 Hour

Duration: 2 Hours

SUMMATIVE EXAMINATION

Mode of Evaluation		Marks
Summative Examination	:	50
Online Quiz (Multiple Choice Questions - K2 Level)	:	25
Total	:	75

Question Pattern

Duration: 2 Hours

Section	Q.No.	Types of Question	No. of Questions	No. of Questions to be answered	Marks for each Question	Total Marks
A	1 - 5	Internal Choice - Either or Type	5	5	6	30
В	6 - 7	Internal Choice – Either or Type	2	2	10	20
	Total	·		•	•	50

B.2.4 PART IV- ENVIRONMENTAL STUDIES / VALUE EDUCATION

INTERNAL ASSESSMENT ONLY Evaluation Pattern

Mode of Evaluation		Marks
Periodic Test	:	15
Assignment - K3 Level	:	10
Online Quiz	•	25
(Multiple Choice Questions - K2 Level)		
Poster Presentation - K3 Level		10
Report - K3 Level		10
Model Examination	:	30
Total	:	100

Three Assignment - Best of the three will be considered **Question Pattern for Periodic Tests**

Duration: 1 Hour

Section	Types of Question	No. of Questions	No. of Questions to	Marks for each	Total Marks
20000			be answered	Question	
А	Internal Choice –	3	3	6	18
Q. No.(1-3)	Either Or Type	5	5	0	10
В	Internal Choice –	1	1	12	12
Q. No.(4)	Either Or Type		1	12	12
Total		1	-1	1	30*

Two Periodic tests - Better of the two will be considered

The total marks obtained in the Periodic test will be calculated for 15 marks

Duration: 2¹/₂ Hours

Section	Q.No.	Types of Question	No. of Questions	No. of Questions to be answered	Marks for each Question	Total Marks
А	1 - 5	Internal Choice - Either or Type	5	5	6	30
В	6 - 8	Internal Choice – Either or Type	3	3	10	30
	Total					60*

Question Pattern for Model Examination

*The total marks obtained in the Model Examination will be calculated for 30 marks

B. 2. 5 PART IV- Internship / Industrial Training

- Internship / Industrial Training is mandatory for all the Students
- **Internship:** Students have to involve in a designated activity, working in an organization under the guidance of an identified mentor for a period of 15 days.
- **Industrial Training:** Student has to undertake in-plant training in industries individually or in group for a period of 15 days.
- Internship / Industrial Training must be done during the fourth semester holidays
- Internal Assessment only.

Mode of Evaluation		Marks
Onsite Learning/Survey	:	50
Report	:	25
Viva-Voce	:	25
Tota	l	100

B.2.6 SELF STUDY COURSE

B.2.6.1 PART III - Discipline Specific Quiz – Online

- Assessment by Internal Examiner only
- Question Bank is prepared by the Faculty Members of the Departments for all the Core and Elective Courses offered in all the Semesters.
- No. of Questions to be taken 700.
- Multiple Choice Question pattern is followed.
- Online Test will be conducted in VI Semester for 100 Marks.
- Model Examination is conducted after two periodic tests.

Distribution of Marks

Mode of Evaluation		Marks
Periodic Test	:	25
Model Examination	:	75
Total	:	100

Two Periodic Tests - Better of the two will be considered

B.2.6 .2 PART IV - Practice for Competitive Examinations – Online

Assessment by Internal Examiner only

- Question Bank prepared by the Faculty Members of the respective Departments will be followed.
- Multiple Choice Question pattern is followed.
- Online Test will be conducted in V Semester for 100 Marks.
- Model Examination is conducted after two periodic tests.

Subject wise Allotment of Marks

Subject		Marks
Tamil	:	10
English	:	10
History	:	10
Mathematics	:	10
Current affairs	:	10
Commerce, Law & Economics	:	10
Physical Sciences	:	10
Life Sciences	:	15
Computer Science	:	5
Food and Nutrition	:	5
Sports and Games	:	5
Total	:	100

Distribution of Marks

Mode of Evaluation		Marks
Periodic Test	:	25
Model Examination	:	75
Total	:	100

Two Periodic Tests - Better of the two will be considered

B.2.7. Part V – Extension Activities

INTERNAL ASSESSMENT ONLY

Distribution of Marks

Mode of Evaluation		Marks
Attendance	:	5
Performance	:	10
Report/Assignment/Project/Camp/Practical	:	10
Total	:	25*

*The marks obtained will be calculated for 100 marks

B.2.8 EXTRA CREDIT COURSES (OPTIONAL)

2.8.1 Extra Credit Course offered by the Department.

Assessment by Internal Examiner Only (To be conducted along with the III Periodic Test) **Distribution of Marks**

Mode of Evaluation		Marks
Quiz (Multiple Choice Questions)	:	25
Model Examination	:	75
Total	:	100

Question Pattern for Model Examination

Section	Types of Question	No. of Questions	No. of Questions to be answered	Marks for each Question	Total Marks
A Q.No.(1-5)	Internal Choice- Either or Type	5	5	7	35
B Q.No.(6-9)	Internal Choice- Either or Type	4	4	10	40
			•	Total	75

2.8.2 Extra credit Course offered by MOOC (Massive Open Online Course)

- > The Courses shall be completed within the first V Semesters of the Programme.
- > The allotment of credits is as follows (Maximum of 10 credits)

4weeks Course	- 1 credit
8 weeks Course	- 2 credits
12 weeks Course	- 3 credits

ELIGIBILITY FOR THE DEGREE

- The candidate will not be eligible for the Degree without completing the prescribed Courses of study, lab work, *etc.*, and a minimum Pass marks in all the Courses.
 - > No Pass minimum for Internal Assessment for all the Courses.
 - Pass minimum for External Examination is 27 marks out of 75 marks for Core Courses, Elective Courses (Generic Elective, DSEC Courses)
 - Pass minimum for External Examination is 18 marks out of 50 marks for Skill Enhancement Courses and Non Major Elective Courses (NMEC).
 - > The aggregate minimum pass percentage is 40.
 - > Pass minimum for External Practical Examination is 21 marks out of 60 marks.

Attendance

 a) The students who have attended the classes for 76 days (85%) and above are permitted to appear for the Summative Examinations without any condition.

- b) The students who have only 60-75 days (66% 84%) of attendance are permitted to appear for the Summative Examinations after paying the required fine amount and fulfilling other condition according to the respective cases.
- c) The students who have attended the classes for 59 days and less upto 45 days (50% 65%) can appear for the Summative Examinations only after getting special permission from the Principal.
- d) The students who have attended the classes for 44 days or less (<50%) cannot appear for the Summative Examinations and have to repeat the whole semester.
 - For Part V in UG Programmes, the students require 75 % of attendance to get a credit.
 - For Certificate, Diploma, Advanced Diploma and Post Graduate Diploma Programmes, the students require 75% of attendance to appear for the Theory/Practical Examinations. These rules come into effect from 2023-2024 onwards.

B.3 ASSESSMENT MANAGEMENT PLAN

An Assessment Management Plan that details the assessment strategy both at the Programme and the Course levels is prepared. The continuous assessment is implemented using an assessment rubric to interpret and grade students.

B.3.1 Assessment Process for CO Attainment

Assessment is one or more processes carried out by the institution that identify, collect and prepare data to evaluate the achievement of Course Outcomes and Programme Outcomes. Course Outcome is evaluated based on the performance of students in the Continuous Internal Assessments and in End Semester Examination of a Course. Target levels of attainment shall be fixed by the Course teacher and Heads of the respective departments.

Direct Assessment (Rubric based) - Conventional assessment tools such as Term Test, Assignment, Quiz and End Semester Summative Examination are used.

Indirect Assessment – Done through Course Exit Survey.

CO Assessment Rubrics

For the evaluation and assessment of COs and POs, rubrics are used. Internal assessment contributes 40% and End Semester assessment contributes 60% to the total attainment of a CO for the theory Courses. For the practical Courses, internal assessment contributes 50% and Semester assessment contributes 50% to the total attainment of a CO. Once the Course Outcome is measured, the PO can be measured using a CO-PO matrix.

CO Attainment

Direct CO Attainment

Course Outcomes of all Courses are assessed and the CO - wise marks obtained by all the

students are recorded for all the assessment tools. The respective CO attainment level is evaluated based on set attainment rubrics.

Target Setting for Assessment Method

For setting up the target of internal assessment tools, 55% of the maximum mark is fixed as target. For setting up the target of End Semester Examination, the average mark of the class shall be set as target.

Formula for Attainment for each CO

Attainment = Percentage of students who have scored more than the target marks Number of Students who scored more than the Target

Percentage of Attainment =

Total Number of Students

x 100

Attainment Levels of COs

Assessment Methods		Attainment Levels
Internal Assessment	Level 1	50% of students scoring more than set target marks in Internal Assessment tools
	Level 2	55% of students scoring more than set target marks in Internal Assessment tools
	Level 3	60% of students scoring more than set target marks in internal Assessment tools
End Semester Summative Examination	Level 1	50% of students scoring more than average marks in End Semester Summative Examination
	Level 2	55% of students scoring more than average marks in End Semester Summative Examination
	Level 3	60% of students scoring more than average marks in End Semester Summative Examination

Indirect CO Attainment

At the end of each Course, an exit survey is conducted to collect the opinion of the students on attainment of Course Outcomes. A questionnaire is designed to reflect the views of the students about the Course Outcomes.

Overall CO Attainment= 75% of Direct CO Attainment + 25 % of Indirect CO Attainment

In each course, the level of attainment of each CO is compared with the predefined targets. If the target is not reached, the Course teacher takes necessary steps for the improvement to reach the target.

For continuous improvement, if the target is reached, the Course teacher can set the target as a value greater than the CO attainment of the previous year.

B.3.2 Assessment Process for Overall PO Attainment

With the help of CO - PO mapping, the PO attainment is calculated. PO assessment is done by giving 75% weightage to direct assessment and 25% weightage to indirect assessment. Direct assessment is based on CO attainment, where 75% weightage is given to attainment through End Semester Examination and 25% weightage is given to attainment through Internal assessments. Indirect assessment is done through Graduate Exit Survey and participation of students in Cocurricular/Extra curricular activities.

PO Assessment Tools

Mode of Assessment	Assessment Tool	Description
Direct Attainment (Weightage -75%)	CO Assessment	This is computed from the calculated CO Attainment value for each Course
Indirect Attainment (Weightage - 25%)	Graduate Exit Survey 10%	At the end of the Programme, Graduate Exit Survey is collected from the graduates and it gives the opinion of the graduates on attainment of Programme Outcomes
	Co-curricular/ Extra- curricular activities 15%	For participation in Co-curricular/Extra-curricular activities during the period of their study.

Programme Articulation Matrix (PAM)

Course Code	Course Title	PO1	PO2	PO3	PO4	PO5	PO6	PO7
Average Direct PO Attainment								
Direct PO Attainment in percentage								

Indirect Attainment of POs for all Courses

POs	PO1	PO2	PO3	PO4	PO5	PO6	PO7
Graduate Exit Survey							
Indirect PO Attainment							

Attainments of POs for all Courses

POs	PO1	PO2	PO3	PO4	PO5	PO6	PO7
Direct Attainment (Weightage - 75%)							
Indirect Attainment (Weightage - 25%)							
Overall PO Attainment							

Overall PO Attainment= 75% of Direct PO Attainment +

25% of Indirect PO Attainment (Graduate Exit Survey

& Participation in Co- curricular and

Extra curricular Activities)

POs	Level of Attainment
Attainment Value ≥70%	Excellent
$60\% \leq \text{Attainment Value} < 70\%$	Very Good
$50\% \leq \text{Attainment Value} < 60\%$	Good
$40\% \leq \text{Attainment Value} < 50\%$	Satisfactory
Attainment Value <40%	Not Satisfactory

Expected Level of Attainment for each of the Programme Outcomes

Level of PO Attainment

Graduation Batch	Overall PO Attainment	Whether Expected Level of
	(in percentage)	PO is Achieved?

B.3.3 Assessment Process for PEOs

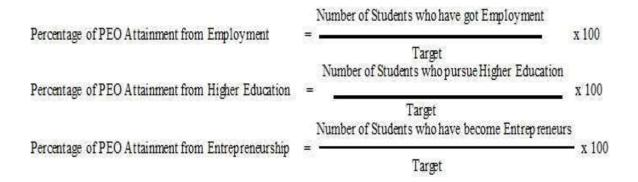
The curriculum is designed so that all the Courses contribute to the achievement of PEOs. The attainment of PEOs is measured after 5 years of completion of the Programme only through indirect methods.

Target for PEO Attainment

Assessment Criteria	Target (UG)	Target (PG)
Record of Employment	15% of the class strength	30% of the class strength
Progression to Higher Education	50% of the class strength	5% of the class strength
Record of Entrepreneurship	2% of the class strength	5% of the class strength
Attainment of DEOg		

Attainment of PEOs

Assessment Criteria & Tool	Weightage
Record of Employment	10
Progression to Higher Education	20
Record of Entrepreneurship	10
Feedback from Alumnae	30
Feedback from Parents	10
Feedback from Employers	20
Total Attainment	100



Expected Level of Attainment for each of the Programme Educational Objectives

POs	Level of Attainment
Attainment Value ≥70%	Excellent
$60\% \leq \text{Attainment Value} < 70\%$	Very Good
$50\% \leq \text{Attainment Value} < 60\%$	Good
$40\% \leq \text{Attainment Value} < 50\%$	Satisfactory
Attainment Value <40%	Not Satisfactory

Level of PEO Attainment

Graduation Batch	Overall PEO Attainment (in percentage)	Whether Expected Level of PEO is Achieved? (Yes/No)

C. PROCESS OF REDEFINING THE PROGRMME EDUCATIONAL OBJECTIVES

The college has always been involving the key stakeholders in collecting information and suggestions with regard to curriculum development and curriculum revision. Based on the information collected the objectives of the Programme are defined, refined and are inscribed in the form of PEOs. The level of attainment of PEOs defined earlier will be analyzed and will identify the need for redefining PEOs. Based on identified changes in terms of curriculum, regulations and PEOs, the administrative system like Board of Studies, Academic Council and Governing Body may recommend appropriate actions. As per the Outcome Based Education Framework implemented from the Academic Year 2020-2021, the following are the Programme Structure, the Programme Contents and the Course Contents of B.Sc. Biotechnology Programme.

V.V.VANNIAPERUMAL COLLEGE FOR WOMEN



(Belonging to Virudhunagar Hindu Nadars) An Autonomous Institution Affiliated to Madurai Kamaraj University, Madurai Reaccredited with 'A++' Grade (4th Cycle) by NAAC

VIRUDHUNAGAR

Quality Education with Wisdom and Values

BACHELOR OF SCIENCE BIOTECHNOLOGY (2026)

Outcome Based Education with Choice Based Credit System Programme Structure - Allotment of Hours and Credits For those who join in the Academic Year 2023-2024

Components		Total Number of					
Components	Ι	Π	III	IV	V	VI	Hours (Credits)
Part I : Tamil /Hindi	6 (3)	6 (3)	6 (3)	6 (3)	-	-	24 (12)
Part II : English	6 (3)	6(3)	6 (3)	6 (3)	-	-	24 (12)
Part III : Core Courses, Elective Courses &	Self Study C	ourse					
Core Course	5 (5)	5 (5)	5 (5)	4 (4)	6 (6)	6 (5)	31 (30)
Core Course	-	-	-	-	5 (5)	6(5)	11 (10)
Core Course	-	-	-	-	5 (4)	-	5(4)
Core Course Practical	3(2)	3 (2)	3 (2)	3 (2)	3 (2)	6 (5)	21(15)
Core Course Project	-	-	-	-	1 (1)	-	1 (1)
Elective Course (DSEC)	-	-	-	-	4(3)	5 (5)	9 (8)
Elective Course (DSEC Practical)	-	-	-	-	4(3)	5(4)	9(7)
Elective Course I (Allied)	4(3)	4(3)	-	-	-	-	8(6)
Elective Course I Practical I(Allied)	2(1)	2(1)	-	-	-	-	4 (2)
Elective Course II(Allied)	-	-	4 (3)	4 (3)	-	-	8(6)
Elective Course II Practical II(Allied)	-	-	2 (1)	2 (1)	-	-	4 (2)
Self Study Course	-	-	-	-	-	0 (1)	0 (1)
Part IV : Skill Enhancement Courses, Electiv &Internship/ Industrial training	ve Courses,	Environme	ental Studie	es, Value I	Education, S	Self Study C	Course
SEC	2 (2)	-	1 (1)	2 (2)	-	-	5(5)
SEC	-	2 (2)	2 (2)	2 (2)	-	2 (2)	8 (8)
Elective Course(NME)	2 (2)	2 (2)	-	-	-	-	4 (4)
Value Education	-	-	-	-	2 (2)	-	2 (2)
Environmental Studies	-	-	1 (0)	1 (2)	-	-	2 (2)
Self Study Course	-	-	-	-	0 (1)	-	0 (1)
Internship/ Industrial training	-	-	-	-	0(1)	-	0 (1)
Part V: Extension Activities	-	-	-		-	0(1)	0 (1)
Total	30 (21)	30 (21)	30 (20)	30 (22)	30 (28)	30 (28)	180 (140)
Extra Credit Course (Self Study Course)	-	-	-	-	0(2)	-	0(2)

DSEC: Discipline Specific Elective Course NMEC: Non Major Elective Course SEC: Skill Enhancement Course

V.V.VANNIAPERUMAL COLLEGE FOR WOMEN Curriculum for B.Sc. Biotechnology



(Belonging to Virudhunagar Hindu Nadars) An Autonomous Institution Affiliated to Madurai Kamaraj University, Madurai Reaccredited with 'A++' Grade (4th Cycle) by NAAC

VIRUDHUNAGAR

Quality Education with Wisdom and Values

B.Sc., BIOTECHNOLOGY-2026

PROGRAMME CONTENT - SEMESTER V

2023-2024 onwards

S.No	Components Title of the Course				Hours Per	Credits	Exam Hours		Marks	
			Code	Week		Hours	Int.	Ext.	Total	
1	Part III	Core Course - 9	Plant Biotechnology	23UBOC51	6	6	3	25	75	100
2		Core Course - 10	Animal Biotechnology	23UBOC52	5	5	3	25	75	100
3		Core Course -11	Pharmaceutical Biotechnolog	gy 23UBOC53	5	4	3	25	75	100
4		Core Course - 12 Practical 5	Plant Biotechnology and An Biotechnology Practical	imal 23UBOC51P	3	2	3	40	60	100
5		Core course -13Project	Project	23UBOC54PR	1	1	-	100	-	100
6		Elective Course DSEC-1	Bioethics and Biosafety / Food technology	23UBOE51/ 23UBOE52	4	3	3	25	75	100
7		Elective Course DSEC-2	Nano Biotechnology / Cancer Biology	23UBOE53/ 23UBOE54	4	3	3	25	75	100
8	Part		Value education	23UGVE51	2	2	2	100	-	100
9	IV	Self-study course	Practice for Competitive Examinations - Online	23UGCE51	-	1	-	100	-	100
10		Internship/ Industrial training	Internship	23UBOI51	-	1	-	100	-	100
				Total	30	28				1000
		C redit Course lf-Study Course)	Enzymology	23UBOO51	-	2	3	100	-	100

S.No.		Components	Title of the Course	Course Code	Hours Per	Credits	Exam Hours	Marks		
			Course	Code	Week		nours	Int.	Ext.	Total
1	Part III	Core Course - 14	Bioentrepreneurship	23UBOC61	6	5	3	25	75	100
2		Core Course - 15	Environmental and Industrial Biotechnology	23UBOC62	6	5	3	25	75	100
3		Core Course -16 Practical –VI	Environmental and Industrial Biotechnology Practical	23UBOC61P	6	5	3	40	60	100
4		Elective Course DSEC-3	Marine Biotechnology/ Medical Biotechnology	23UBOE61 / 23UBOE62	5	5	3	25	75	100
5		Elective Course DSEC-4	Good Laboratory Practices / Forensic Biotechnology	23UBOE63/ 23UBOE64	5	4	3	25	75	100
6		Self study course	Discipline Specific Quiz - online	23UBOQ61	-	1	-	100	-	100
7	Part-IV	SEC -7	Vermitechnology	23UBOS61	2	2	2	25	75	100
8		Extension Activities	Extension Activities		-	1	-	100	-	100
	1	1	-	Total	30	28				800

B.Sc. BIOTECHNOLOGY - SEMESTER VI

V.V.VANNIAPERUMAL COLLEGE FOR WOMEN



(Belonging to Virudhunagar Hindu Nadars) An Autonomous Institution Affiliated to Madurai Kamaraj University, Madurai Reaccredited with 'A++' Grade (4th Cycle) by NAAC

VIRUDHUNAGAR

Quality Education with Wisdom and Values

B.Sc. BIOTECHNOLOGY

(For those who joined in 2023-2024)

Semester: V		Hours/Week: 6			
Core course 9	PLANT BIOTECHNOLOGY	Credits: 6			
Course code-		Internal	External		
23UBOC51		25	75		

COURSE OUTCOMES

On completion of the course, the students will be able to

- CO1: define the concepts in Plant Biotechnology. [K1]
- CO2: understand the Plant genome organisation, micropropagation techniques and genetically modified plants.[K2]
- CO3: describe the Plant tissue culture techniques for the conservation of endangered plants and development of improved crop varieties [K2]
- CO4: Illustrate the plant tissue culture and gene transfer techniques. [K3]
- CO5: apply the plant tissue and cell culture techniques in agriculture and secondary metabolite production. [K3]

Unit I

History of Plant Biotechnology, Conservation of Plant using Biotechnology. Plant genome organization: structural features of a representative plant gene, gene families in plants. Organization of chloroplast genome and mitochondrial genome.

(18 hours)

Unit II

Auxins, cytokinins and gibberellins – molecular basis of action – phytochrome – role in photomorphogenesis – abscisic acid and stress induced promoter switches in the control of gene expression – Ethylene and fruit ripening. (18 hours)

Unit III

Plant tissue culture-totipotency-types of media- Media composition (MS media) -Micropropagation techniques - direct and indirect organogenesis - somaclonal variation somatic embryogenesis - haploid and triploid - Protoplast isolation, fusion and culture hybrid and cybrid production, Synthetic seed production. Secondary metabolite production.

(18 hours)

Unit-IV

Plant gene transfer methods- physical, chemical and biological. Agrobacterium and crown gall tumors – Mechanism of T-DNA transfer to plants, Ti and Ri Plasmid vectors and their utility – Plant viral vectors. Symbiotic nitrogen fixation in *Rhizobia*, nif gene. (18 hours)

Unit-V

Crop improvement, herbicide resistance, insect resistance, virus resistance, plants as bioreactors. Transgenic plants- plant vaccines, genetically modified food - future perspectives & ecological impact of transgenic plants. (18 hours)

Text books

- 1. Sudhir, M. (2014). Applied Biotechnology and Plant Genetics. Dominant publishers and distributors.
- Trivedi, P.C. (2005). Applied Biotechnology: Recent Advances. PANIMA Publishing corporation.
- 3. Ignacimuthu. (1997). Applied Plant Biotechnology. Tata McGraw Hill.
- Narayanaswamy S. (1994). Plant cell and tissue culture. Tata McGraw Hill Publishing Company limited, New Delhi
- Chawla, H.S., (2020). Introduction to Plant Biotechnology. 3rd Edition, Science Publishers.

Reference Books

- Kojima, Lee, H. and Kun, Y. (2001). Photosynthetic microorganisms in Environmental Biotechnology. Springer – Verlag.
- 2. Stewart Jr., C.N., (2016). Plant Biotechnology and Genetics: Principles, Techniques and

Applications. Wiley-Interscience,

- 3. Heldt H.W. (1997). Plant Biochemistry & Molecular Biology, Oxford University Press.
- 4. Trigiano, R.N. and Gray, D.J. (2010). Plant Tissue Culture, Development and Biotechnology. CRC Press, Boca Raton, 186.
- 5. Street, H.E. (1977). Plant tissue culture. Blackwell Scientific Publications, Oxford, London.

Web resources

https://nptel.ac.in/courses/102103016 https://science.umd.edu/classroom/bsci124/lec41.html <u>Plant Biotechnology | NIFA</u> http://mydunotes.blogspot.com/p/plant-biotechnology.html

Course Code 23UBOC51		PO1	PO2		PO3	PO	04	PO5	PO6	PO7
25060051	PSO	PSO	PSO	PSO	PSO	PSO	PSO	PSO	PSO	PSO
	1. a	1.b	2	3. a	3. b	4. a	4. b	5	6	7
CO1	2	2	2	2	1	2	3	2	2	2
CO2	2	2	2	3	2	3	2	3	2	2
CO3	3	3	2	3	2	3	2	3	2	3
CO4	2	2	2	3	1	2	2	2	1	2
CO5	2	3	3	3	2	3	3	3	2	2

Dr.V.Jeyasimga

Dr.V.Jeyasimga

Head of the Department

Course Designer

V.V.VANNIAPERUMAL COLLEGE FOR WOMEN



(Belonging to Virudhunagar Hindu Nadars) An Autonomous Institution Affiliated to Madurai Kamaraj University, Madurai Reaccredited with 'A++' Grade (4th Cycle) by NAAC

VIRUDHUNAGAR

Quality Education with Wisdom and Values

B.Sc. BIOTECHNOLOGY (For those who joined in 2023-2024)

Semester: V		Hours/Weel	k: 5
Core course 10	ANIMAL BIOTECHNOLOGY	Credits: 5	
Course code-		Internal	External
23UBOC52		25	75

COURSE OUTCOMES On completion of the course, the students will be able to

- CO1: define the fundamentals of animal cell culture, cell lines and animal cell culture laboratory. [K1]
- CO2: recall the various animal cell culture techniques and applications. [K2]
- CO3: discuss the strategies to improve assisted reproductive technology and with ethical concern. [K2]
- CO4: apply genetic modification and stem cell technology in production of transgenic animals and its ethical implications. [K3]
- CO5: explain the gene transfer and gene expressions strategies in transgenic animals to produce biopharmaceuticals. [K3]

Unit I

Animal cell culture – History and development, Laboratory design for animal cell culture, Pluripotency, different types of media, balanced salt solutions, Physical, chemical and metabolic functions of constituents of culture media, Role of carbon dioxide, Serum, Growth factors and Amino acids in media. Serum containing and serum free media. Constitution of a media for cell line. Essential equipment required for animal cell culture.

(15 hours)

Unit II

Types of cell culture- Primary, Secondary, Organ culture and cell lines. Role of feeder layers in

cell culture, Cell separation techniques, cell synchronization, Cell counting methods, cryopreservation, Cell banking procedures. Biology of cultured cells- Apoptosis and cell death.

(15 hours)

Unit III

Transfection of cells in culture- Animal viral vectors for transfection, Physical methods of transfection, HAT selection, selectable markers. Micro-manipulation of cells, Gene targeting, Gene silencing and Gene knockout and their applications.

(15 hours)

Unit IV

Protein production by genetically engineered mammalian cell lines, Stem cells - types, properties and their applications, Cell culture as a source of valuable products -Transgenic Animals. (15 hours)

Unit V

Collection and preservation of embryos, Semen banking, AI, IVF and ICSI. Case Study - any two relevant studies.

(15 hours)

Text Books

- Ramasamy. P. (2002). Trends in Biotechnology, University of Madras of Publications, Pearl Press
- 2. Ignacimuthu. (1996). Basic Biotechnology. Tata McGraw-Hill.
- 3. K. Srivastava et al., (2009) Animal Biotechnology, Oxford & IBH Publishing Co. Pvt. Ltd.
- 4. B.C. Currell et al., (1994) In vitro Cultivation of Animal Cells (Biotol), Butterworth-Heinemann Ltd.
- Jenkins, N. (ed). (1999) Animal cell Biotechnology: Methods and protocols. Humana press, New Jesey.

Reference Books

- R. Ian Freshney. (2010) Culture of Animal cells A Manual of Basic Technique Fourth Edition, WILEY LISS & Publications.
- 2. Glick, B.R. and Pasternark. (2002) Molecular Biotechnology: Principle and applications

of recombinant DNA. 3rd edition. American Society for Microbiology.

- Kreuzer, H. and Massey, A. (2001) Recombinant DNA and Biotechnology: A guide for teachers, 2nd edition. ASM Press Washington.
- 4. Traven. (2001). Biotechnology. Tata McGraw Hill.
- 5. Walker, J.M. and Gingold, E.B. (1999) Molecular biology and Biotechnology, 3rd edition. Panima Publishing Corporation.

Web Resources

- 1. http://ecoursesonline.iasri.res.in/course/view.php?id=350
- 2. https://microbenotes.com/animal-cell-culture/
- 3. <u>https://biocyclopedia.com/index/biotechnology/animal_biotechnology/manipulation_of_reproduct</u> ion_and_transgenic_animals/biotech_in_vitro_fertilization_technology.php
- 4. https://thebiologynotes.com/embryo-transfer/
- 5. https://people.ucalgary.ca/~browder/transgenic.html

		PO1	PO2		PO3	PO	04	PO5	PO6	PO7
Course Code 23UBOC52	PSO 1.a	PSO 1.b	PSO 2	PSO 3.a	PSO 3.b	PSO 4.a	PSO 4.b	PSO 5	PSO 6	PSO 7
CO1	2	2	3	3	1	1	1	2	1	1
CO2	2	2	3	3	2	1	1	3	1	1
CO3	3	3	3	3	2	3	3	3	3	3
CO4	3	2	3	3	3	3	3	3	3	3
CO5	3	3	3	3	2	3	3	3	3	3

Strong (3)

Medium (2)

Low (1)

Dr. D. Karthiyaini Course Designer

Dr.V.Jeyasimga

Head of the Department

20th Academic Council Meeting 30.05.2025

V.V.VANNIAPERUMAL COLLEGE FOR WOMEN

(Belonging to Virudhunagar Hindu Nadars) An Autonomous Institution Affiliated to Madurai Kamaraj University, Madurai Reaccredited with 'A++' Grade (4th Cycle) by NAAC

VIRUDHUNAGAR

Quality Education with Wisdom and Values

B.Sc. BIOTECHNOLOGY

(For those who join in 2023-2024)

Semester: VI		Hours/Wee	ek: 5
Core course 11		Credits: 4	
Course code- 23UBOC53	PHARMACEUTICAL BIOTECHNOLOGY	Internal 25	External 75

COURSE OUTCOMES

On completion of the course, the students will be able to

- CO1: recall drug development process, pharmacokinetics, pharmacodynamics, patenting, drug approval, and marketing processes. [K1]
- CO2: understand the principles of drug discovery, drug formulation, and clinical trial procedures, along with their regulatory considerations. [K2]
- CO3: describe the production and applications of recombinant proteins, vaccines, and biologics in modern medicine, drug toxicity, common side effects, and strategies for drug safety and management. [K2]
- CO4: illustrate the principles of drug discovery, development, and regulatory approval in knowledge of biopharmaceutical production and clinical applications, advancements in recombinant therapeutics and personalized medicine. [K3]
- CO5: apply the knowledge of pharmaceutical regulations, industry trends, and career opportunities in the pharmaceutical sector. [K3]

Unit-I

Objectives of Pharmaceutical Biotechnology - Generic and Biogeneric drugs. Stages in the drug development process - Drug discovery - Drug designing - Drug production - Preclinical trials - Clinical trials - Pharmacokinetics and Pharmacodynamics - Patenting & Drug Approval - Drug Marketing - Post clinical trials.

(15 Hours)

Unit-II

Production of recombinant proteins - Development of Nucleic acid based therapies - Biopharmaceutical considerations - Pharmaceutical regulations - Formulation of Biotechnology products - Drug delivery - Pharmacognosy. (15 Hours)

Unit-III

Human Insulin (Humulin), Growth hormones (Humatrope) - Blood coagulating factor (factor VIII - Kogenate) - Erythropoietin - (Epogen) Granulocyte colony stimulating factors (Neulasta) - Interferons (Avonex) - Antimicrobial peptides (β - defensin 2) - Vaccines (Pentavac), Biologics (Humira - Adalimumab), - Cancer based biologics (rituximab), Enzyme (streptokinase). (**15 Hours**)

Unit-IV

Drug toxicity analysis - Common side effects of drugs and management - Drugs of abuse - Life changing complications - Prevention and management. (15 Hours)

Unit-V

National and International Drug approval agencies - Top National and International pharmaceutical industries - Scope and career opportunities in pharmaceutical sectors. (15 Hours)

Text Books

- 1. Chandrakant Kokate and Pramod H.J. (2011). Text Book of Pharmaceutical Biotechnology, 1st Edition. Elsevier.
- 2. Crommelin, Dean J. A., Sindelar, Robert and Meobohm, Bernd (Eds.) (2019). Pharmaceutical Biotechnology: Fundementals and Applications, Springer.
- 3. Ashish Dixit, Pawan Tiwari and Vivekanand Kishan Chatap. (2015). Textbook of Pharmaceutical Biotechnology, Studium Press (India) Pvt. Ltd.
- 4. John F. Corpenter and Mark C. Manning. (2012). Rational Design of stable formulation Theory and Practice, 1st edition, US: Springer Science.

Reference Books

1. Gary Walsh (2003). Biopharmaceuticals; Biochemistry and Biotechnology. John Wiley & Sons Ltd.

2. Oliver Kayser and Heribert Warzecha (2012). Pharmaceutical Biotechnology: Drug Discovery and Clinical Applications. Wiley - Blackwell.

3. Simon Wills, (2005). Drugs of abuse. 2nd Edition. Pharmaceutical Press

4. Hiten J. Gutka, Harry Yang and Shefali Kakar (2018). Biosimilars: Regulatory, Clinical, and Biopharmaceutical Development, 1st edition, USA: Springer.

5. Yui-Wing F. L. and Stuart S. (2019). Pharmacogenomics: Challenges and Opportunities in Therapeutic Implementation, 2nd Edition. TX, USA: Academic Press.

Web Resources

- https://www.ncbi.nlm.nih.gov/pmc/articles/PMC5178364/
- https://www.patentdocs.org/biotech_news/
- https://www.pharmamanufacturing.com/
- https://www.parexel.com/
- <u>https://nptel.ac.in/courses/102/103/102103013/</u>

Course Code	PO1		PO2	PO3		PO4		PO5	PO6	PO7
23UBOC53	PSO 1a	PSO 1b	PSO 2	PSO 3a	PSO 3b	PSO 4a	PSO 4b	PSO 5	PSO 6	PSO 7
CO1	2	2	2	2	1	2	3	2	2	2
CO2	2	2	2	3	2	3	2	3	2	2
CO3	3	3	2	3	2	3	2	3	2	3
CO4	2	2	2	3	1	2	2	2	1	2
CO5	2	3	3	3	2	3	3	3	2	2

Strong (3)

Medium (2)

Low (1)

Dr.V.Jeyasimga Head of the Department

Dr. R.Gloria Jemmi Christobel Course designer

V.V.VANNIAPERUMAL COLLEGE FOR WOMEN



(Belonging to Virudhunagar Hindu Nadars) An Autonomous Institution Affiliated to Madurai Kamaraj University, Madurai Reaccredited with 'A++' Grade (4th Cycle) by NAAC

VIRUDHUNAGAR

Quality Education with Wisdom and Values

B.Sc. BIOTECHNOLOGY (For those who join in 2023-2024)

Semester: V
Core course 12
Practical 5
Course code-
23UBOC51P

PLANT BIOTECHNOLOGY AND ANIMAL BIOTECHNOLOGY PRACTICAL

Credits: 2	
Internal	External
40	60

Hours/Week: 3

On completion of the course, the students will be able to

- CO1: explain plant tissue culture and Illustrate callus development and animal cell culture techniques. [K2]
- CO2: develop technical skills in protoplast isolation and nucleus localization and DNA and RNA isolation from plants. [K2]
- CO3: make use of the techniques used in preparing tissue culture medium, trypsinization and

membrane filtration in culturing animal cells and prepare single cell suspension and evaluate

cell counting and viability and cryopreservation. [K3]

CO4: infer the results and completion of record work [K3]

CO5: analyse the problems and situations in related subject area [K3]

Contents:

- 1. Plant tissue culture media preparation & sterilization techniques.
- 2. Callus induction.
- 3. Isolation of plant protoplast & viability test.
- 4. Localization of nucleus using nuclear stain.
- 5. Preparation of Animal Tissue culture medium and membrane filtration
- 6. Preparation of Single Cell Suspension & Cell counting.
- 7. Cell Viability Test.
- 8. Isolation of plant DNA and plant RNA(Demo).
- 9. Isolation of Agrobacterium plasmid DNA (Demo).
- 10. Trypsinization of monolayer and subculturing (Demo).
- 11. Measurement of phagocytic activity (Demo).
- 12. MTT Assay (Demo).
- 13. Cryopreservation and thawing (Demo).

Text Books

- 1. Madhavi Adhav, (2009). Practical Biotechnology and Plant Tissue Culture, S.Chand & Company Ltd.
- 2. C. C. Giri, Archana Giri, (2007). Plant Biotechnology: Practical Manual, I.K. International Pvt Ltd.
- Karl-Hermann Neumann, Ashwani Kumar, Jafargholi Imani, (2009). Plant Cell and Tissue Culture
 A Tool in Biotechnology: Basics and Application, Springer.
- Debajit Borah (2018). Environmental Biotechnology Theory and Lab Practices, (2nd edition), Hardcover – Global Vision Publishing House.

Reference Books

- 1. S. Lal, Vikas. (2018). Public Health Management Principles And Practice, (2nd Edition), CBS Publishers and Distributors Pvt Ltd.
- 2. S. Harisha. (2012). Biotechnology procedures and experiments handbook. Laxmi Publications

Web Resources

- 1. https://www.plantcelltechnology.com/pct-blog/different-types-of-tissue-culture-processes/
- 2. https://www.thermofisher.com/in/en/home/references/gibco-cell-culture-basics.html

		PO1	PO2		PO3	PO	04	PO5	PO6	PO7
Course Code 23UBOC51P	PSO 1.a	PSO 1.b	PSO 2	PSO 3.a	PSO 3.b	PSO 4.a	PSO 4.b	PSO 5	PSO 6	PSO 7
CO1	3	3	2	1	1	2	1	2	2	1
CO2	2	2	2	3	2	3	2	3	2	1
CO3	2	3	2	3	3	3	2	1	2	1
CO4	2	2	2	3	3	2	2	2	2	1
CO5	2	3	3	3	3	3	3	3	2	1

Dr.V.Jeyasimga

Head of the Department

Dr. D.Karthiyaini Dr.S.Gurupavithra **Course designers**



(Belonging to Virudhunagar Hindu Nadars) An Autonomous Institution Affiliated to Madurai Kamaraj University, Madurai Reaccredited with 'A++' Grade (4th Cycle) by NAAC

VIRUDHUNAGAR

Quality Education with Wisdom and Values

B.Sc. BIOTECHNOLOGY (For those who join in 2023-2024)

Semester V	PROJECT	Hours/	Week: 1
Core Course - 13		Crea	lits: 1
Course Code 23UBOC54PR		Internal 100	External -

COURSE OUTCOMES

On completion of the project, the students will be able to

- CO1: apply the basic concepts learnt to select projects in Biotechnology and interdisciplinary fields. [K2]
- **CO2:** apply the theoretical knowledge to design experiments to measure the required parameters accordingly. [K2]
- **CO3:** execute the technical skills in handling the equipment,apparatus,and exhibit written communication skills acquired in the related project work and illustrate the work done by them by means of graphs tables and figures. [K3]

CO4: present the results and communicate academic and technological knowledge orally. [K3]

CO5: assess the project to meet the challenges at higher education level/societal level. [K3]

Students are expected to select a project in the field of Biotechnology. Two students can do one project. Minimum pages for a project report should be 20 pages. Two typed copies of the report on the completed project will be submitted to the Controller of Examination through the Head of the department in the month of November during V semester. Evaluation will be done internally.

Mode of Evaluation		Marks
Project work and report	:	60
Presentation and Viva-Voce	:	40

Course Code	urse Code PO1		PO2		PO3		PO4	PO5	PO6	PO7
23UBOC54PR	PSO 1.a	PSO 1.b	PSO 2	PSO 3.a	PSO 3.b	PSO 4.a	PSO 4.b	PSO 5	PSO 6	PSO 7
CO1	3	3	3	2	1	2	2	1	1	1
CO2	3	3	3	2	1	2	3	1	-	1
CO3	3	3	3	2	1	2	3	-	1	2
CO4	3	3	3	1	2	1	2	1	1	-
CO5	3	3	3	1	2	1	2	1	2	-

Dr.V.Jeyasimga

Dr.V.Jeyasimga

Head of the Department

Course designer



(Belonging to Virudhunagar Hindu Nadars) An Autonomous Institution Affiliated to Madurai Kamaraj University, Madurai Reaccredited with 'A++' Grade (4th Cycle) by NAAC

VIRUDHUNAGAR

Quality Education with Wisdom and Values

B.Sc. BIOTECHNOLOGY (For those who joined in 2023-2024)

Semester V		Hours/V	Veek: 4
	BIOETHICS AND BIOSAFETY		
Elective Course – DSEC-1		Credi	ts: 3
Course Code 23UBOE51		Internal 25	External 75

Course Outcomes:

On completion of this course, the students will be able to

- CO1: define the technological aspects of biosafety and bioethics. [K1]
- CO2: understand the basic human rights and procedures in relation with patenting. [K2]
- CO3: discuss the IPR associated issues and biosafety guidelines. [K2]
- CO4: illustrate the DBT guidelines, regulatory procedures in handling and disposal of hazardous materials. [K3]
- CO5: apply the theoretical knowledge to solve legal, scientific and technological issues [K3]

UNIT -I

Human Rights: Definition, Classification and Scope of Human Rights. United Nations Commission for Human Rights, National and State Human Rights Commission. Article 21 of Indian Constitution – UDHR. Social issues of Human rights. (12 Hours)

UNIT -II

Impact of genecloning & Bioethics-Issues concerning reproduction, Artificial insemination, egg donation, IVF, embryo transplants, Prenatal diagnosis and sex selection & Abortion. (12 Hours)

UNIT-III

Bioethics of IPR - ethical criteria in Biotechnology- animal ethics; process of Patenting Licensing of animal house - Human cloning - Ethical issues - Ethical clearance norms for conducting studies on human subjects. Indian and international agencies involved in IPR & patenting. (12 Hours)

UNIT - IV

Patents - Introduction - Treaties and Conventions of Patents, Patent Cooperation Treaty - TRIPS Basis of Patentability – Non Patentable Inventions - Patent Application Procedure in India. Other Forms of IP: Copyright - Trade Mark – Industrial designs – Farmer's Rights. Patenting of Biotechnology products and processes. (12 Hours)

UNIT-V

Biosafety - General guidelines - DBT guidelines on biosafety in conducting research in biology / biotechnology - Risk assessment studies- Hazardous materials used in Biotechnology- Handling and Disposal - Good manufacturing practices & Good Laboratory practices, Containment facilities and Biosafety practices - Regulation on field experiments and release of GMOs - Labelling of GM foods - Guidelines for research in transgenic plants and animals. (12 Hours)

Text Books

- 1. Ignacimuthu.S. (2009). Bioethics, Narosa Publication house.
- 2. Sree Krishna.V. (2007). Bioethics and Biosafety in Biotechnology, (1st ed.), New Age International Private Limited.
- 3. Rhona Smith. (2019). International Human Rights, Blackstone Press.
- 4. Manual of Patent Practice and Procedure. IPR India, 2005. Ministry of Commerce and Industry, New Delhi, pp.163.

Reference Books

- 1. Trayer, P.C, Fredrick.R and Koch, M. (2002). Biosafety. Michigan State University
- 2. Koch, (2002). Biosafety. Traylor, Fredric amp; Michigan state University pub., USA.
- 3. John.A.Thomas. (2002). Biotechnology and safety assessment. 3rd edition. Academic Press Inc; CBS Publishers and Distributors Pvt. Ltd.

Web Resources

- 1. www.ipr-helpdesk.org/
- 2. www.patentoffice.nic.in/ipr/patent/patents.htm
- 3. www.bangalorebio.com/GovtInfo/ipr.htm

Course		PO1	PO2		PO3	PO4		PO5	PO 6	PO7
Code 23UBOE51	PSO	PSO	PSO 2	PSO	PSO	PSO	PSO	PSO	PSO	PSO
	1.a	1.b		3. a	3.b	4. a	4. b	5	6	7
CO1	2	3	1	1	3	3	3	3	3	1
CO2	2	1	2	3	3	3	3	3	3	3
CO3	3	3	2	1	2	3	3	3	2	3
CO4	3	3	2	3	3	3	3	2	1	3
CO5	3	3	3	3	3	3	3	3	3	3

Strong (3)

Medium (2)

Low (1)

Dr.V.Jeyasimga

Head of the Department

Ms.M.Afrose Banu

Course Designer



(Belonging to Virudhunagar Hindu Nadars) An Autonomous Institution Affiliated to Madurai Kamaraj University, Madurai Reaccredited with 'A++' Grade (4th Cycle) by NAAC VIRUDHUNAGAR

Quality Education with Wisdom and Values

B.Sc. BIOTECHNOLOGY (For those who joined in 2023-2024)

Semester: V		Hours/Wee	ek: 4
DSEC 2		Credits: 3	
Elective Course:2	FOOD TECHNOLOGY		
Course code-		Internal	External
23UBOE52		25	75

COURSE OUTCOMES

On completion of the course, the students will be able to

CO1: define the principles of bioprocess engineering, Food Biotechnology regulations, cereal and pulse processing, oil refining, post-harvest changes in fruits and vegetables, meat and fish spoilage, milk processing, food adulteration detection, biosensors, and food fortification. [K1]
CO2: understand the evolution of food processing, the role of biotechnology in food industries, regulatory aspects, chemical and physical changes in food components. [K2]
CO3: summaries the storage and spoilage mechanisms in plant and animal-based foods, processing methods for dairy and meat, detection of food adulterants, biosensor applications, and

food enrichment techniques. [K2]

CO4: apply bioprocess engineering in food production and waste treatment; implement processing techniques for cereals, pulses, oils, fruits, vegetables, meat, fish, and dairy industries. [K3]

CO5: develop methods to control food spoilage and rancidity, detect adulterants using biosensors, and design strategies for food fortification and enrichment. [K3]

Unit-I

Biotechnology relating to the food industry – Role of bioprocess engineering in biotechnology industry- Regulatory and social aspects of Biotechnology in foods - Application of biotechnology in waste treatment of food industries. Historical evolution of food processing technology.

(12 Hours)

Unit-II

Cereals and Millets; Wheat- composition, types (hard, soft/ strong, weak). Malting, gelatinization of starch, types of browning- Maillard & caramelization. Rice- and composition, parboiling of rice-advantages and disadvantages. Structure and composition of pulses, toxic constituents in pulses, processing of pulses soaking, germination, decortication, cooking and fermentation. Fats and Oils. Refining of oils, types- steam refining, alkali refining, bleaching, steam deodorization, and hydrogenation. Rancidity – types- hydrolytic and oxidative rancidity and its prevention.

(12 Hours)

Unit-III

Classification of fruits and vegetables, general composition, enzymatic browning, names and sources of pigments, Dietary fiber, Post-harvest changes in fruits and vegetables – Climacteric rise, horticultural maturity, physiological maturity, physiological changes, physical changes, chemical changes, pathological changes during the storage of fruits and vegetables. (12 Hours)

Unit-IV

Concept of red meat and white meat, composition of meat, marbling, post-mortem changes in meatrigor mortis, tenderization of meat, aging of meat. Aquaculture, composition of fish, characteristics of fresh fish, spoilage of fish - microbiological, physiological and biochemical. Composition and nutritive value of egg, characteristics of fresh egg, deterioration of egg quality, difference between broiler and layers. Milk and Milk Products. Chemical composition of milk - its constituents, processing of milk, pasteurization and homogenization. Types of market milk and milk products. (12 Hours)

Unit-V

Types of food adulterants – test to detect adulterants in foods – metal contaminants - contaminants of processed foods- Food products as analytical samples, general aspects of biosensors- biosensors for food contaminant analysis, commercially available biosensors for food analysis. Food additives, FSSAI regulations, Methods of fortifying and enriching foods.

(12 Hours)

Text Books

1. Bawa. A.S, O.P Chauhan et al. (2013). Food Science. New India Publishing agency,

2. B. Srilakshmi (2002). Food science. New Age Publishers

3.Joshi, V.K. and Singh, R.S., A. (2013). Food Biotechnology-Principles and practices. I.K.International Publishing House Pvt. Ltd., New Delhi.

- 4. RavishankarRai, V. (2015). Advances in Food Biotechnology. First edition. John Wiley & Sons, Inc.
- 5. Perry Johnson-Green (2018). Introduction to Food Biotechnology. Special Indian Edition, CRC Press.

Reference Books

1. Roday. S. (2011). Food Science, Oxford publication.

2. Meyer. (2004). Food Chemistry, New Age.

3. D Sukumar (2007). Outlines of Dairy Technology, Oxford University Press, 2007

4. Foster, G.N., (2020), Food Biotechnology, 1st edition. CBS Publishers & Distributors Pvt Ltd,

5. Anthony Pometto, Kalidas Shetty, Gopinadhan Paliyath and Robert E. Levin. (2005). Food Biotechnology. 2nd edition, CRC Press.

5 Roday. S. (2011). Food Science. Oxford publication.

Web Resources

1. https://ifst.onlinelibrary.wiley.com/journal/13652621

2. https://app.knovel.com/web/browse-a-subject-area.v/catid:216/cat_slug:food-science/subcatid:27

3. https://www.springer.com/journal/13197

4. https://www.sciencedirect.com/referencework/9780081005965/food-science

5. <u>https://www.ift.org/news-and-publications/food-technology-magazine</u>

Course Code	e PO		PO2		PO3 PO4				PO 6	PO7
23UBOE52	PSO 1.a	PSO 1.b	PSO 2	PSO 3.a	PSO 3.b	PSO 4.a	PSO 4.b	PSO 5	PSO 6	PSO 7
CO1	2	3	1	1	2	3	2	2	2	1
CO2	2	1	2	3	2	2	2	2	2	2
CO3	2	2	2	1	2	2	2	3	2	2
CO4	2	2	2	3	2	2	1	2	1	2
CO5	2	2	3	3	2	3	2	3	2	3

Dr.V.Jeyasimga Head of the Department

Dr. Gloria Jemmi Christobel Course designer



(Belonging to Virudhunagar Hindu Nadars) An Autonomous Institution Affiliated to Madurai Kamaraj University, Madurai Reaccredited with 'A++' Grade (4th Cycle) by NAAC

VIRUDHUNAGAR

Quality Education with Wisdom and Values

B.Sc. BIOTECHNOLOGY (For those who joined in 2023-2024)

Semester: V		Hours/Week	:4
Elective Course-2 DSEC-2	NANOBIOTECHNOLOGY	Credits:3	
Course code- 23UBOE53		Internal 25	External 75

Course Outcomes:

On completion of this course, the students will be able to

- CO1: define the aspects of nanobiotechnology and mechanisms behind the synthesis of nanoparticles. [K1]
- CO2: understand the basic principles, nanoparticle synthesis, characterization and their applications. [K2]
- CO3: discuss the various forms of nanomaterials and its role in various fields. [K2]
- CO4: illustrate the scope, synthesis and analysis of nanoparticles and its novel applications. [K3]
- CO5: apply the acquired knowledge to solve problems in agriculture and medicine [K3]

UNIT- I

History and Scope of Nanotechnology- Basics- Nanobiotechnological devices: Nanorobot and Nanoshell. Contributions of Indian Research Institutes in the field of nanobiotechnology.

(12 Hours)

UNIT - II

Metals: Silver nanoparticle synthesis and its analyses by UV-spectroscopy and FTIR. Self-Assembly nanomaterial: Cell membrane and its analyses by SEM. Introduction to 'Top down' vs. 'Bottom up' approach of synthesis with suitable examples.

(12 Hours)

20th Academic Council Meeting 30.05.2025

UNIT -III

Nano-thin films: Chitosan thin film, Nanodevices (nanorobots), Nanotubes: Microtubules assembly and its importance, Nano shells- Dendrimers: Liposomes, Nanofibers: Collagen, Fibronectin & elastin, nano fluidics: Extracellular matrix assembly and its importance. (12 Hours)

UNIT -IV

Agriculture: Crop production- Nano fertilizer technology, Biomaterial to improve shelf life of vegetables. Medicine: Collagen thin films-applications, Nanoscale devices – DNA microarrays: Types, Applications and their future scope, Antibodies and targeted drug delivery system. (12 Hours)

UNIT - V

Nano biosensors –Types and applications, Biomimetics –concept and applications (Gecko foot effect, Lotus leaf effect: Paint and fabrics, Box fish based Car).

(12 Hours)

Text Books

- 1 Vasantha Pattabhi and N. Gautham. (2009). Biophysics, Narosa Publishing House, New Delhi.
- 2 Narayanan.P. (2010). Essentials of Biophysics, New Age International (P) Ltd. Publishers, New Delhi.
- 3 Rai, Mahendra, and Clemens Posten. (2013). Green biosynthesis of nanoparticles:

Mechanisms and applications, CABI.

4. Pradeep T. (2012). Textbook of Nanoscience and Nanotechnology, McGraw Hill publications, ISBN: 9781259007323.

Reference Books

1. D.Voet & amp; J.G.Voet. (2010). Biochemistry, John Wiley & Sons, New York.

2. David S. Goodsell, (2004). Bio nanotechnology. John Wiley & Sons Inc., publications.

Web Resources

- 1. http://vvm.org.in/study_material/ENG%20-20Indian%20Contributions% 20to% 20Science.
- 2. https://www.jabonline.in/admin/php/uploads/16_pdf.pdf
- 3. https://www.youtube.com/watch?v=gSpHINVmgoE
- 4. https://www.youtube.com/watch?v=ITtGJUGXFKc

5.https://www.youtube.com/watch?v=4cGROrskvLM

Course Code 23UBOE53	PO1		PO2	PO3	PO3		PO4		PO6	PO7
	PSO 1.a	PSO 1.b	PSO 2	PSO 3.a	PSO 3.b	PSO 4.a	PSO 4.b	PSO 5	PSO 6	PSO 7
CO1	2	2	3	3	2	1	3	3	2	2
CO2	2	2	3	3	2	2	3	3	2	1
CO3	3	2	3	2	2	2	3	3	2	3
CO4	3	3	2	2	3	1	3	3	2	2
CO5	3	3	1	3	3	3	3	3	3	3

Strong (3)

Medium (2)

Low (1)

Dr.V.Jeyasimga

Head of the Department

Dr.S.Jeyaruby

Course Designer



(Belonging to Virudhunagar Hindu Nadars) An Autonomous Institution Affiliated to Madurai Kamaraj University, Madurai Reaccredited with 'A++' Grade (4th Cycle) by NAAC VIRUDHUNAGAR

Quality Education with Wisdom and Values

B.Sc. BIOTECHNOLOGY (For those who joined in 2023-2024)

Semester: V			s/Week:4
Elective Course - 2 DSEC 2	CANCER BIOLOGY	Cre	edits: 3
Course code- 23UBOE54		Internal 25	External 75

Course Outcomes:

On completion of this course, the students will be able to

CO1: define basic knowledge about the cancer cells, types and concepts of cancer biology. [K1]

CO2: recall the environmental and hereditary factors involved in cancer metastasis [K2]

CO3: discuss the causes and role of markers in the diagnosis of cancer and its treatment [K2]

CO4: illustrate the differences between normal and cancer cells and the various treatment methods. [K3]

CO5: apply the knowledge of cancer biology to understand the dynamics of cancer cells.[K3]

UNIT - I

Cancer: Introduction; Origin of Cancer- The Mutation Concept, The Epigenetic Concept, Viral Concept, Unified genetic concept of cancer; Difference between Normal and Cancer cells; Cancer metastasis. Signs and symptoms. (12 Hours)

UNIT – II

Cancer as a genetic disease; Genetic Alterations in Cancer cells, Point mutation, splice mutation, alternate splicing; Mutation in regulatory sequences, deletions, Insertion, Chromosome abnormalities, Genetic defects and the time course of hereditary cancer.

UNIT - III

Types of Cancer: - Blood and Lymph – Leukemia, Malignant lymphoma, Bone- Soft tissue Sarcoma, Thorax- Breast cancer, Male genitalia- Prostate cancer, Female genitalia - Cervical cancer; Tumor suppressor genes; Classification of Tumor suppressor genes, Tumor Associated gene, Tumour immunology. (12 Hours)

UNIT - IV

Detection and Treatment: Early detection, tumour markers, Molecular detection of Carcinomas, Cancer warning signals; Markers in blood urine; Therapies - Chemotherapy, Gene therapy, Radiotherapy, Biological therapy (Immuno therapy).

(12 Hours)

UNIT - V

Causes and Prevention: Environmental factors and cancer, Carcinogens, Risk factors, Complications, Preventive measures; Lifestyle modifications, Healthy food habits, Cancer vaccine. Novel inventions in cancer treatment (12 Hours)

Text Books

1. A. Sarkar, (2011). Biology of Cancer, Discovery Publishing House, New Delhi.

2. Ranajit Sen, (2004). Principles and Management of Cancer, B.I. Publications Pvt Ltd, New Delhi.

3. Dr M.R.Ahuja, 1997, Cancer- Causes and Prevention, UBS Publishers Distributors Pvt. Ltd.

Reference Books

1. Francesco Pezzella, Mahvash Tavassoli, David J. Kerr, (2019). Oxford Textbook of Cancer Biology, Oxford University Press

2. Albert DeNittis, MD, Joel W. Goldwein, MD, and Thomas J. Dilling, MD, (2002) The Biology of Cancer.

Web Resources

- 1. http://csbl.bmb.uga.edu/mirrors/JLU/DragonStar2017/download/introduction-to-cancerbiology.pdf.
- 2. http://webserver1.oneonta.edu/faculty/bachman/cancer/207lectures.html.
- 3.http://csbl.bmb.uga.edu/mirrors/JLU/DragonStar2017/download/introduction-to-cancerbiology.pdf.
- 4. http://webserver1.oneonta.edu/faculty/bachman/cancer/207lectures.html.
- 5. https://www.cancer.gov/about-cancer/understanding/what-is-cancer.
- 6. <u>https://www.cancer.org/cancer/risk-prevention/understanding-cancer-risk/known-and-probable-</u> human-carcinogens.html.

Course Code	PO1		PO2	PO3		PO4		PO5	PO6	PO7
23UBOE54	PSO 1.a	PSO 1.b	PSO 2	PSO 3.a	PSO 3.b	PSO 4.a	PSO 4.b	PSO 5	PSO 6	PSO 7
CO1	3	2	2	2	1	2	3	2	2	2
CO2	2	2	2	3	3	2	2	2	1	3
CO3	3	1	2	3	3	2	3	3	2	3
CO4	2	2	3	3	1	2	3	2	1	3
CO5	2	2	2	2	3	3	3	2	2	3

Strong (3)

Medium (2)

Low (1)

Dr.V.Jeyasimga

Head of the Department

Dr.S.Jeyaruby

Course Designer



(Belonging to Virudhunagar Hindu Nadars) An Autonomous Institution Affiliated to Madurai Kamaraj University, Madurai Reaccredited with 'A++' Grade (4th Cycle) by NAAC

VIRUDHUNAGAR

Quality Education with Wisdom and Values

B.Sc. BIOTECHNOLOGY (For those who joined in 2023-2024)

Semester V		Hours/Week: -
Course Code	INTERNSHIP	Credits: 1
23UBOI51		Internal 100

COURSE OUTCOMES On completion of the Internship, students will be able to

- **CO1:** relate their theoretical insights with hands-on experience. [K2]
- **CO2:** develop technical skills to their respective field of study. [K3]
- **CO3:** demonstrate the attributes such as observational skills, team spirit and interpersonal skills built through site visits. [K3]
- CO4: exhibit the written communication skills acquired through internship/field project. [K3]
- **CO5:** analyze the observations and results and communicate their academic and technological knowledge appropriately through oral means. [K4]

Guidelines/ Regulations:

- Each student must go for Internship training in a reputed Industry / Company / Clinical Laboratory/ Organization/ Educational Institution.
- Students should produce the completion certificate after the completion of Internship period.
- A report of 10-15 pages must be submitted by each student after the completion of the Internship period.
- Internal Viva-voce examination will be conducted.
- Students with diverse disabilities must complete a 10 day internship programme at their preferred places.

Course Code- 23UBOI51	PO1	PO2	PO3	PO4	PO5	PO6	PO7
CO1	3	3	1	2	1	1	1
CO2	3	3	1	2		-	1
CO3	3	3	1	2	1	1	2
CO4	3	3	1	2		1	_
CO5	3	3	1	1		2	-
Strong (3)		N	ledium ((2)		Low	(1)

Dr.V.Jeyasimga

Head of the Department

Dr.V.Jeyasimga

Course Designer



(Belonging to Virudhunagar Hindu Nadars) An Autonomous Institution Affiliated to Madurai Kamaraj University, Madurai Reaccredited with 'A++' Grade (4th Cycle) by NAAC VIRUDHUNAGAR

Quality Education with Wisdom and Values

B.Sc. BIOTECHNOLOGY (For those who joined in 2023-2024)

Semester: V		Hours/Wee	k: -
Extra Credit Course	ENZYMOLOGY	Credits: 2	
Course code-		Internal	External
23UBOO51		100	-

COURSE OUTCOMES

On completion of the course, the students will be able to

- **CO1:** recall the classification, kinetics, catalytic mechanisms, techniques involved in enzymology and clinical, industrial applications of immobilized enzymes.
- **CO2:** understand the appropriate methods for the isolation, purification, immobilization, mechanisms of enzyme engineering and how designer enzymes are developed.
- CO3: summarise the enzyme classification, kinetics, catalysis and technology in enzymology
- **CO4:** illustrate the enzyme classification and nomenclature, catalysis, kinetics and technology and discover the impact of rational enzyme design in creating biocatalysts for drug synthesis and industrial bioprocesses.
- **CO5:** discuss the methods of inhibition and experiment with the isolation, purification for specific applications.

UNIT-I

Nomenclature and classification of enzymes according to the International Union of Biochemistry and Molecular Biologists Convention. Properties of enzymes and factors that influence rate of enzyme action (pH, temperature, substrate concentration, enzyme concentration, activators and inhibitors). Definitions - Apoenzyme, holoenzyme, zymogens. Coenzymes – (Vitamin and Non vitamin origin). Transition state theory, standard free energy, activation energy.

UNIT-II

Active site (definition, characteristic features), Enzyme specificity. Bisubstrate and multisubstrate reactions. ES complex formation, lock and key model and induced fit model. Enzyme units - IU & Katal. Turnover number. Isoenzymes (LDH & CPK), Definition – Ribozymes & Abzymes.

UNIT-III

Enzyme Kinetics – Michaelis-Menten equation and its derivation, significance of Km and Vmax, Lineweaver- Burk plot and Eadie- Hofstee plot, Hanes-Woolf plot. Enzyme inhibition - competitive, Non- competitive, Uncompetitive – (Derivations not included). Allosteric inhibition - sequential model, concerted model, feedback inhibition.

UNIT-IV

Membrane bound proteins – Fluid mosaic model. Extraction of enzymes – Chemical agents and Physical methods of extraction, French pressure cell and ultrasonication. Nature of the extraction medium. Technique for enzyme isolation, separation of cellular organelles by differential centrifugation, purification of enzymes- dialysis, chromatography, electrophoresis. Intracellular localization of enzymes and marker enzymes.

UNIT-V

Immobilization of enzymes- Chemical and Physical methods. Clinical and industrial applications of immobilized enzymes. Enzyme engineering and Designer enzymes. Pharmaceutical, Clinical and Industrial uses of enzymes.

Text Books

- 1. Satyanarayana. U. (2013). Biochemistry. 4th Edition, Elsevier India.
- 2. Jain J L, (2014). Fundamentals of Biochemistry, 7th Edition, S.Chand publishing.
- 3. Rodwell, V.W, Bender D.A, Botham K.M. (2015). Harper's Illustrated Biochemistry, 30th edition. McGraw-Hill Education.
- 4. Nicholas C. Price and Lewis Stevens (2009). Fundamentals of Enzymology. Oxford University Press, New Delhi.

5. Voet, D. and Voet, J.G. (2016). Biochemistry, 5th edition. John Wiley and Sons, Inc.,

Reference Books

1. Palmer (2004). Enzyme. 18th edition. London: Portland Press.

2. Jeremy M Berg, John L Tymoczko, and LubertStryer (2006). Biochemistry. 6th Edition. W.H. Freeman Publications.

3. Ralph A. Messing (2012) Immobilised Enzymes Academic Press, NY.

4. Nelson D.L., and Cox, M.M. (2013). Lehninger Principles of Biochemistry. 6th Edition. W.H. Freeman & Company.

5. Jeremy M Berg, Stryer, L. (2015). Biochemistry, 8th edition. Macmillan Learning.

Web Resources

- 1. https://www.youtube.com/watch?v=AD3-v1oKjSk
- 2. https://www.youtube.com/watch?v=tPCOEUo6J8s
- 3. https://www.youtube.com/watch?v=ALwziZSRiqM
- 4. https://www.youtube.com/watch?v=0ZiCqwtFMTs

Dr.V.Jeyasimga

Head of the Department

Dr.R.Gloria Jemmi Christobel Course designer



(Belonging to Virudhunagar Hindu Nadars) An Autonomous Institution Affiliated to Madurai Kamaraj University, Madurai Reaccredited with 'A++' Grade (4th Cycle) by NAAC

VIRUDHUNAGAR

Quality Education with Wisdom and Values B.Sc. BIOTECHNOLOGY

(For those who joined in 2023-2024)

Semester: VI		Hours/Wee	k: 6
Core Course 13		Credits: 5	
Course code-	BIOENTREPRENEURSHIP	Internal	External
23UBOC61		25	75

COURSE OUTCOMES

On completion of the course, the students will be able to

- CO1: know about the fields which are having entrepreneurial opportunities. [K1]
- **CO2:** understand the Business proposal writing, vermicomposting, mushroom cultivation and SCP production for starting a company. [K2]
- **CO3:** explain the components of entrepreneurship, funding agencies and develop skills in biological techniques. [K2]
- **CO4:** illustrate the self employment opportunities in various fields of biology. [K3]
- **CO5:** discuss the cultivation of earthworm, silk worm, mushroom and single cell protein and challenges in marketing of the bioproducts. [K3]

Unit - 1

Bio-industries – Biopharma, Bioagri and Bioservice innovations – Successful Entrepreneur – Creativity, Leadership, Managerial skills, Team building, Decision making; Public and private funding agencies (MSME, DBT, BIRAC, Startup & Make in India). (18 hours)

Unit - II

Business plan preparation; business feasibility analysis by SWOT, business plan proposal for virtual startup company; statutory and legal requirements for starting a company/venture; basics in accounting practices. Market Conditions, Identifying the need of the customers. (18 hours)

Unit - III

Sericulture -Selection of Mulberry Variety and Establishment of Mulberry Garden, Rearing House and Rearing Appliances. Disinfections, Silkworm Rearing Technology, Types of Mountages, Spinning, Harvesting and Storage of Cocoons. Economics of silk worm Production- Chawki Rearing-Sericulture in India. Physical and commercial properties of silk, Pathogenesis, Control and Prevention of Diseases in silk worm and common silk worm pest. Raw silk testing –Classification of raw silk – Byproduct of silk. Commercial characteristics of cocoon- Assessment of shell Ratio-Renditta-Price fixation- silk market-Co operative marketing in price. (18 hours)

Unit - IV

Apiculture: The major types of economically important honeybees and their Identification, General morphology and behavior, Selection of bee species for apiculture. Artificial Bee Rearing (Newton and Langstroth box). Modern Bee Keeping Equipment and Methods. Disease Control and Preventive measures in honey bees. Qualities of Good Bee Flora. Some Important Bee Flora and Their General Characters. Products of Apiculture Industry and its Uses.

Commercial value.

(18 hours)

Unit - V

Single Cell Protein Production: Source: Algae, Bacteria, Yeast – Cultivation of Single Cell protein: Spirulina cultivation – Production site, Microorganism, Experimental design; harvesting and Drying. Aquaponics Systems: Fish and Vegetables- Nutrients and Biofilters -Advantages and Disadvantages

(18 hours)

Text Books

- 1. Shimasaki, C. D. (2014). Biotechnology entrepreneurship: Starting, managing, and leading biotech companies. Amsterdam: Elsevier. Academic Press is an imprint of Elsevier
- Onetti, A., & Zucchella, A. (2014). Business modeling for life science and biotech companies: Creating value and competitive advantage with the milestone bridge. Routledge.
- 3. Ismail, S.A. (1993) The Earthworm book. other India Press. Goa
- 4. G.Ganga, J.Sulochana Chetty. (2023). An Introduction to sericulture. 2nd Edition. Oxford & IBH Publishing .
- 5. K. Murugesh Babu. (2018) Silk: Processing, Properties and Applications. Woodhead Publishing Ltd.

Reference Books

- 1. Adams, D. J., & Sparrow, J. C. (2008) Enterprise for life scientists: Developing innovation and entrepreneurship in the biosciences. Bloxham: Scion.
- Jordan, J. F. (2014). Innovation, Commercialization, and Start-Ups in Life Sciences. London: CRC Press.
- Desai, V. (2011). The Dynamics of Entrepreneurial Development and Management. New Delhi: Himalaya Pub. House.
- 4. Stephen Rusell (2014). The Essential Guide to Cultivating Mushrooms: Simple and Advanced Techniques for Growing Shiitake, Oyster, Lion's Mane, and Maitake Mushrooms at Home.
- 5. Pushpa Srivastava (2017). Neutraceutical spirulina: Commercial cultivation using rural technology in india. Aavishkar Publishers.

Web Resources

- 1. https://archive.india.gov.in > citizen > agriculture
- 2. http://www.recirculatingfarms.org/resources/
- 3. https://academy.vertical-farming.net/intro-to-mushroom-growing/

		PO1		PO2 PO)4	PO5	PO6	PO7
Course Code 23UBOC61	PSO 1.a	PSO 1.b	PSO 2	PSO 3.a	PSO 3.b	PSO 4.a	PSO 4.b	PSO 5	PSO 6	PSO 7
CO1	-	-	-	3	1	3	-	3	2	2
CO2	-	-	-	2	1	3	-	3	2	2
CO3	2	2	2	1	2	3	2	3	2	3
CO4	2	2	2	1	1	2	2	3	1	3
CO5	2	2	2	1	2	3	3	3	2	3
Strong (3)			I	I		Low (1)				

Dr.V.Jeyasimga Head of the Department Dr.D.Karthiyaini Course designer

20th Academic Council Meeting 30.05.2025

(Belonging to Virudhunagar Hindu Nadars) An Autonomous Institution Affiliated to Madurai Kamaraj University, Madurai Reaccredited with 'A++' Grade (4th Cycle) by NAAC

VIRUDHUNAGAR Quality Education with Wisdom and Values

B.Sc. BIOTECHNOLOGY (For those who joined in 2023-2024)

Semester: VI		Hours/We	ek:6	
Core Course 15	ENVIRONMENTAL AND INDUSTRIAL BIOTECHNOLOGY	Credits:5		
Course code-		Internal	External	
23UBOC62		25	75	

COURSE OUTCOMES

On completion of the course, the students will be able to

CO1: define the principles of ecosystem, Bioprocessing and pollution related issues. [K1]

CO 2: Understand the environmental issues, bioprocessing steps and fermentors. [K2]

CO 3: Illustrate the mechanisms behind wastewater treatment and bioreactors. [K2]

CO 4: Apply the acquired knowledge in the field of Industrial Biotechnology to develop products. [K3]

CO 5: Discuss the importance and applications of downstream processing. [K3]

UNIT I

Ecosystem: Concept; Energy flow. Environmental Pollution – Sources and types - Water, Air, Thermal, Industrial and Radiation - Global environmental changes. Global warming, Greenhouse effect, acid rain, ozone depletion, and photochemical smog. Environmental issues, management strategies and safety, Biotechnological approaches for management. (18 hours)

UNIT II

Waste water treatment: Aerobic and anaerobic methods (Primary, Secondary and Tertiary) –Use of aquatic plants in waste water treatment. Solid waste management. Bioenergy and SCP from waste. Drinking water treatment. Biotechnological approach to industrial effluent (Paper, Tannery, Textile) Pesticide waste disposal, Ore leaching (methods and examples), MEOR. (18 hours)

UNIT III

Bioprocess Engineering-Steps in bioprocess development. Design of bioreactors - Basic objective of fermentor design, aseptic operation & containment, body construction, agitator and sparger design, baffles, stirrer glands and bearings. Bioreactor configurations and types: Bubble column, airlift reactor, packed bed, fluidized bed, trickle bed, Membrane reactor, Photobioreactor, Animal and plant cell bioreactors. Factors affecting broth viscosity, Mixing in Fermentors. Fermentation systems Batch culture, Continuous culture, Fed-batch culture. (18 hours)

UNIT IV

Downstream processing: Filtration, Centrifugation, Cell disruption, Liquid-liquid extraction, Chromatography, membrane processes, Drying, Crystallization, Whole broth processing. Different types of fermented foods produced from microorganisms- Idli, Sauerkraut - Dairy products- Cheese and Yoghurt. Microbial biomass, Microbial enzymes– Amylase & protease, Immobilization of enzymes: Methods, Properties, Applications, Biosensors and Biochips -Types and applications. Microbial Polysaccharide production: Xanthan, Dextran.

(18 hours)

UNIT V

Production of antibiotics – Penicillin - streptomycin. Alcoholic beverages: Wine, Beer –Biofertilizers-Rhizobium & Azotobacter. Biopesticides – Bacillus thuringiensis and microbial toxin production and their applications - Biosurfactants, Vitamins- Folic acid & Vitamin B12. (18 hours)

TEXT BOOKS

- Chatterji, A.K., (2002). Introduction to Industrial Biotechnology, Prentice-Hall of India, New Delhi.
- 2. Anil Kumar De., (2000). Environmental Chemistry, 4th Edition. New Age International, New Delhi.

3. Murugesan, A G., Rajakumari, C., (2005). Environmental Science and Biotechnology Theory and Techniques., MJP publishers, Chennai.

4. T.Satyanarayana, Bhavdish Narain Johri, Anil Prakash (2012), Microorganisms in Sustainable Agriculture and Biotechnology.

5. Madigan, Michael and Martinko, John, (2005). Brock biology of microorganism, 11th edition,

REFERENCE BOOKS

- 1. Alan Scragg, (1999). Environmental Biotechnology, Pearson Education Limited, England,
- Peter F. Stanbury, Allan Whitaker, Stephen J. Hall (2013). Principles of Fermentation Technology Second Edition, Elsevier Science Ltd
- Michael J. Waites, Neil L. Morgan, John S. Rockey Gary Higton (2001.), Industrial Microbiology: An Introduction. Blackwell Science Ltd
- 4. Nduka Okafor, Modern Industrial Biotechnology & Microbiology (2017), Science Publishers,

Edenbridge Ltd.

Web Resources:

- 1. https://nptel.ac.in/courses/120/108/120108004/
- https://www2.hcmuaf.edu.vn/data/quoctuan/Environmental%20Biotechnology%20-%20Theory%20and%20Application,%20G%20M%20Evans%20&%20J%20C%20Furlong.pdf
- 3. www. Prenhall.com/Madigan
- 4. www.microbeworld.org/

Course Code 23UBOC62	PO1	PO1		PO3		PO4		PO5	PO6	
	PSO 1.a	PSO 1.b	PSO 2	PSO 3.a	PSO 3.b	PSO 4.a	PSO 4.b	PSO 5	PSO 6	PSO 7
C01	2	2	2	2	1	2	3	2	2	2
CO2	2	2	2	3	2	3	2	3	2	2
CO3	3	3	2	3	2	3	2	3	2	3
CO4	2	2	2	3	1	2	2	2	1	2
CO5	2	3	3	3 Madium	2	3	3	3	2	2

Strong (3)

Medium (2)

Low (1)

Dr.V.Jeyasimga

Head of the Department

Ms.M.Afrose Banu

Course Designer

(Belonging to Virudhunagar Hindu Nadars) An Autonomous Institution Affiliated to Madurai Kamaraj University, Madurai Reaccredited with 'A++' Grade (4th Cycle) by NAAC **VIRUDHUNAGAR**

Quality Education with Wisdom and Values

B.Sc. BIOTECHNOLOGY

(For those who join in 2024-2025)

Semester: VI	ENVIRONMENTAL AND INDUSTRIAL	Hours/W	/eek:6
Core Course-6 Practical- VI	BIOTECHNOLOGY PRACTICAL	Credi	ts:5
Course code- 23UBOC61P		Internal 40	External 60

On completion of the course, the students will be able to

CO1: demonstrate the production of microbial enriched products in a stepwise

manner [K2]

- CO2: write the procedure, formulae and perform the calculations in order to explain the required parameters. [K2]
- CO3: Apply the acquired knowledge in order to perform experiments. [K3]
- CO4: infer the result and complete the record work. (K3)

CO5: analyse the problems and situations in related subject area [K3]

- 1. Study of Growth Curve and Generation time of Bacteria/ Yeast using turbidometry.
- 2. Water analysis MPN, BOD and COD.
- 3. Immobilization of whole yeast cells/ enzyme by Alginate beads.
- 4. Production of enzyme amylase
- 5. Production of wine
- 6. Production of Biogas In vitro & Compost Making.
- 7. Biofertilizer production/Spirulina production field visit. (Report should be included in the record)
- 8. Isolation and identification of starter organisms from Idli batter/ curd
- 9. Grading of raw milk (Dye reduction test).

62

- 10. Determination of efficiency of Pasteurization by quantitative phosphatase test.
- 11. Preparation and Efficiency testing of Biofertilizer/ Biopesticide. (Demo)

Course Code	PO1		PO2		PO3	PO4		PO5	PO6	PO7
Course Code 23UBOC61P	PSO	PSO	PSO	PSO	PSO	PSO	PSO	PSO	PSO 6	PSO 7
	1 . a	1.b	2	3. a	3.b	4. a	4.b	5	0	,
CO1	3	3	2	2	3	3	3	2	3	3
CO2	3	3	2	2	3	3	3	2	3	3
CO3	3	3	2	3	3	3	3	2	3	2
CO4	2	3	3	3	3	2	2	2	3	3
CO5	3	2	2	1	2	2	2	3	2	3

12. Production of microbial Polysaccharide. (Demo)

Strong (3) Medium (2) Low (1)

Dr.S.Jeyaruby

Course Designer

Dr.V.Jeyasimga Head of the Department

V.V.VANNIAPERUMAL COLLEGE FOR WOMEN (Belonging to Virudhunagar Hindu Nadars) An Autonomous Institution Affiliated to Madurai Kamaraj University, Madurai *Reaccredited with 'A++' Grade (4th Cycle) by NAAC* VIRUDHUNAGAR

Quality Education with Wisdom and Values

B.Sc. BIOTECHNOLOGY (For those who joined in 2023-2024)

Semester: VI		Hours/Week:5	
Elective Course-3 DSEC 3	MARINE BIOTECHNOLOGY	Credits:5	
Course code-		Internal	External
23UBOE61		25	75

COURSE OUTCOMES

On completion of the course, the students will be able to

- **CO1:** define the principle features of marine ecosystems and their role in maintaining healthy environment. [K1]
- **CO2:** explain the applications of marine bioactive compounds in various fields. [K2]

CO3: describe the process of bioremediation and chromosome manipulation in aquaculture. [K2]

CO4: find the significance of marine natural resources, mass cultivation methods and marine pharmacognosy [K3]

CO5: develop the knowledge on present and future aspects in marine aquaculture. [K3]

UNIT-I

Marine Ecosystems & Its functioning, Ocean currents, Physical & chemical properties of seawater, Ecological divisions of the Sea- Euphotic-Mesopelagic- Bathopelagic- Benthos-Intertidal, Estuarine-Salt Marsh- Mangrove- Coral Reef. (15 Hours)

UNIT -II

Marine microbial habitats- Screening for Secondary metabolites from marine microbes (Bacteria, Fungi, Actinomycetes and marine microalgae). Biofouling, Biofilm, Antifouling, and anticorrosive properties of marine biota. Probiotic bacteria and their importance in marine aquaculture. (15 Hours)

UNIT - III

Marine pharmacognosy -marine pharmaceuticals and nutraceuticals, marine toxins, marine cosmetic products. Novel marine bioactive compounds. (15 Hours)

UNIT IV

Fish chromosome manipulation in aquaculture-- Gynogenesis- Androgenesis- Polyploidy, Artificial Insemination, Eyestalk ablation- Trangenesis and Cryopreservation. Present status & future prospects in marine aquaculture (15 Hours)

UNIT V

Marine biomaterials -Agar- Agarose - Alginate- Carrageenan- Chitin- Chitosan- Heparin.Marine bioenergy-sources and production. Bioremediation in marine environment. (15 Hours)

TEXT BOOKS

- 1. Italy, E (Eds). (1998). New Developments in Marine Biotechnology, Plenum Pub. Corp.
- 2. Y. Le Gal and H.O.Halvorson. (1998). New Developments in Marine Biotechnology. Springer.
- 3. David H. Attaway, (2001). Marine Biotechnology, Volume 1, Pharmaceutical and Bioactive Natural Products
- 4. Rita R. Colwell. (1984). Biotechnology in the Marine Sciences (Advances in Marine Science & Biotechnology) Wiley Interscience.

REFERENCE BOOKS

- 1. Scheupr, P.J. (Ed.), (1984). Chemistry of Marine Natural Products ,Chemical and Biological Perspectives. Vol. I III, Academic Press, New York.
- 2. Marine Biology- Lalli C.M. and T.R. Parsons., (1997). Biological Oceanography An Introduction, Elsevier.
- 3. Marine Pollution- Clark, R. B. (2001). Marine pollution, 5th edition. Oxford University press, New York Inc.
- 4. Gloria Sanchez, Elizabeth Hernandez. (2019), Environmental Biotechnology and cleaner Bioprocess, 1st Edition, CRC Press.
- 5. Kirchman, D.L.Gasol, J.M. (2018), Microbial ecology of the oceans, 3rdEdition, Wiley Blackwell.

Web Sources

- <u>http://coe.genomics.org.cn/</u>
- http://www.bcb.iastate.edu/
- http://www.nwfsc.noaa.gov/protocols/bioinformatics.html
- http://www.ebi.ac.uk/ ExPASy.org/
- http://www.expasy.org/

Course Code	I	PO1	PO2	PO.	3	PO4		PO5	PO 6	PO7
23UBOE61	PSO	PSO	PSO	PSO	PSO	PSO	PSO	PSO	PSO	PSO
	1. a	1.b	2	3. a	3. b	4. a	4. b	5	6	7
CO1	2	2	1	1	1	2	1	2	2	1
CO2	1	2	1	3	3	3	3	2	3	3
CO3	3	3	2	3	3	2	3	3	3	3
CO4	3	3	2	3	3	3	3	1	3	3
CO5	3	3	2	2	3	3	3	2	3	3

Strong (3)

Medium (2)

Low (1)

Dr.V.Jeyasimga

Head of the Department

Ms.K.Srinithi

Course Designer



(Belonging to Virudhunagar Hindu Nadars) An Autonomous Institution Affiliated to Madurai Kamaraj University, Madurai Reaccredited with 'A++' Grade (4th Cycle) by NAAC

VIRUDHUNAGAR

Quality Education with Wisdom and Values

B.Sc. BIOTECHNOLOGY (For those who joined in 2023-2024)

Semester: VI	<u> </u>	Hours/V	Week: 5
Elective Course 4		Cred	its: 5
DSEC 4	MEDICAL BIOTECHNOLOGY		
Course code-		Internal	External
23UBOE62		25	75

COURSE OUTCOMES

On completion of the course, the students will be able to

CO1: obtain knowledge on molecular basis of diseases, Vaccines, Antibody therapy and

diagnostics. [K1]

CO2: understand the metabolic disorders, diagnosis, infectious diseases, production of therapeutic

agents and ethical issues in clinical trials. [K2]

CO3: explain the disease types and therapeutic agents. [K2]

CO4: explain the significance of clinical trials. [K3]

CO5: gains knowledge about the ethics in clinical trials. [K3]

UNIT-I

Antibodies and vaccines - Therapeutic production of antibodies, antibody mediated drug delivery of vaccines, different kinds of vaccines and applications of recombinant vaccines. Diagnosis - Biochemical diagnostics, inborn errors of metabolism, haemoglobinopathies. (15 Hours)

UNIT-II

Molecular basis of disease, Recombinant DNA Technology in medicine, gene probes as molecular diagnostic reagents. Polymerase Chain Reaction in clinical diagnostics, DNA sequencing of representative clones to detect mutations. (15 Hours)

20th Academic Council Meeting 30.05.2025

UNIT-III

Diagnosis of infectious diseases, Viral diseases – HIV, influenza; bacterial diseases - enteric diseases, mycobacterium diseases; immune arrays. FACs immunocytochemical staining, ELISA, FISH techniques. (15 Hours)

UNIT-IV

Immunoblot analysis of antigens and allergens. Production of therapeutic agents – Productions and application of therapeutic agents, Production of cytokines and interferons. (15 Hours)

UNIT-V

Principles of project management in Clinical trials and its application. Principles of research ethics; Ethical issues in clinical trials; Animal rights and use of animals in the advancement of medical technology. Use of humans in Scientific Experiments; Introduction to ethical codes and conduct.

(15 Hours)

Text Books:

- 1. Roli, M. (2017). National Ethical Guidelines for Biomedical and Health Research Involving Human Participants.
- Lela, B. and Maribeth, L. F. (2011). Molecular Diagnostics: Fundamentals, Methods and Clinical Applications. 1st Edition. Philadelphia, USA. F A Davis Company.

Reference Books:

- Bernard, R. G. Terry, L.D. and Cherryl, L.P. (2014). Medical Biotechnology, 2nd Edition. Amer Society for Microbiology.
- Patrick, R.M. Kenneth, S.R. and Michael, A.P. (2016). Medical Microbiology, 8th Edition. USA. Elsevier Publishers.
- Pamela, G. Michelle, M, (2009). Molecular Therapeutics: 21st century medicine, 1st Edition. Hoboken, New Jersey. Wiley Publishers.

Web Resources:

https://www.ncbi.nlm.nih.gov/pmc/articles/PMC2881260/

https://www.nature.com/articles/s41577-021-00542-x

https://www.ncbi.nlm.nih.gov/books/NBK26837/

https://www.sciencedirect.com/topics/medicine-and-dentistry/dna-sequencing

http://aquafind.com/articles/Elisa.php

Course	PO1		PO2 PO3 I		PO4 PO5		PO5	PO 6	PO7	
Code 23UBOE62	PSO 1.a	PSO 1.b	PSO 2	PSO 3.a	PSO 3.b		PSO 4.b	PSO 5	PSO 6	PSO 7
CO1	2	2	1	1	1	2	1	2	2	1
CO2	1	2	1	3	3	3	3	2	3	3
CO3	3	3	2	3	3	2	3	3	3	3
CO4	3	3	2	3	3	3	3	1	3	3
CO5	3	3	2	2	3	3	3	2	3	3

Strong (3)

Medium (2)

Low (1)

Dr.V.Jeyasimga Head of the Department Dr.S.Gurupavithra Course Designer



(Belonging to Virudhunagar Hindu Nadars) An Autonomous Institution Affiliated to Madurai Kamaraj University, Madurai Reaccredited with 'A++' Grade (4th Cycle) by NAAC

VIRUDHUNAGAR

Quality Education with Wisdom and Values

B.Sc. BIOTECHNOLOGY (For those who joined in 2023-2024)

Semester: VI		Hours/Wee	k: 5
Elective Course 4		Credits: 4	
DSEC 4	GOOD LABORATORY PRACTICES		
Course code-	(GLP)	Internal	External
23UBOE63		25	75

COURSE OUTCOMES

On completion of the course, the students will be able to

- CO1: obtain adequate knowledge on Biotechnology Laboratory [K1]
- CO2: define the preparation and nature of chemicals, principles of instruments, calibration, quality control and waste disposal. [K2]
- CO3: understand the working of lab equipments hazards, lab ethics, maintenance of equipments and types of waste. [K2]

CO4: illustrate the general laboratory organisation, health hazards, methods of documentation.[K3]

CO5: gain knowledge about Safety measures. [K3]

Unit I

Biotechnology lab organization - Types of labs associated with Biotechnology (General lab, microbial culture lab, plant tissue culture lab, Fermentation lab, computational simulation lab), Types of Chemical (Analytical grade, molecular grade) and its various arrangement (Arrangement of basic chemicals, solvent, acid and base, fine chemicals like dyes, protein and enzyme storage units), Physical chemical characteristics: hygroscopic, corrosive, volatile properties; Fire and explosion hazard data, Health hazards (how to use UV-illuminator), Fumigation technique. (15 Hours)

Unit II

Lab ethics - Regulatory affairs: Methods and types of documentation (pre-lab writes, result recording and post lab report: interpretation of result), Dilution factor calculation, Molarity, percentage, dilution of concentrated solution, metric units (kg to gms and vice -versa). (15 Hours)

Unit III

Instrument calibration and importance - Principles, use and maintenance of laboratory instruments like Autoclave, hot air oven, Incubators, Water bath, Refrigerator, Centrifuge, Calorimeter, pH meter, Haemocytometer, Microtome, Electronic balances, Bio safety cabinets. SOP preparation for instrumentation. (15 Hours)

Unit IV

GLP & Biotechnology Industry standards - Good Laboratory guidelines, Elements of GLP, Standard Operating Procedures and its importance, Quality Assurance & Quality control, Internal audit basics, ISO, BIS and HACCP standards. (15 Hours)

Unit V

Types of wastes and safe disposal methods - Definition of waste, types of waste: Biological and chemical waste, methods of Safe Disposal of biological and chemical waste: treatment methods of Ethidium Bromide solutions, Electrophoresis Gels, Contaminated Gloves, debris, Wastes containing sodium azide, Silver staining solutions, Perchloric acid, Nanoparticle wastes, Spill management, Awareness and training for personnel. (15 Hours)

Text Books

- Milton A. Anderson. (2002). GLP Essentials: A Concise Guide to Good Laboratory Practice, 2nd Edition, Published by CRC press.
- 2. Pradeep Deshmukh. (2020). Principles of Good Laboratory Practice. Adhyyan Books.

Reference Books

- Mindy J Allport-Settle. (2010). Good Laboratory Practice: Nonclinical Laboratory Studies Concise. Pharmalogika.
- Willa Y. Garner, Maureen S. Barge, James P. Ussary. (1992). Good Laboratory Practice Standards: Applications for Field and Laboratory Studies 1st Edition. ACS Professional.

Web Resources

- 1. https://www.oecd.org/chemicalsafety/testing/overview-of-good-laboratory-practice.htm
- 2. https://www.intechopen.com/chapters/22127

Course Code		PO1	PO2	Р	PO3)4	PO5	PO6	PO7
23UBOE63	PSO	PSO	PSO	PSO	PSO	PSO	PSO	PSO	PSO	PSO
	1 . a	1.b	2	3. a	3. b	4. a	4. b	5	6	7
CO1	2	3	1	3	3	3	1	2	3	1
CO2	2	3	2	3	2	3	1	3	3	1
CO3	1	3	3	3	2	1	1	3	3	1
CO4	1	3	3	3	1	1	1	3	2	1
CO5	1	3	2	3	1	1	1	3	2	1

Dr.V.Jeyasimga

Dr.D.Karthiyaini

Head of the Department

Course designer



(Belonging to Virudhunagar Hindu Nadars) An Autonomous Institution Affiliated to Madurai Kamaraj University, Madurai Reaccredited with 'A++' Grade (4th Cycle) by NAAC

VIRUDHUNAGAR

Quality Education with Wisdom and Values

B.Sc. BIOTECHNOLOGY (For those who joined in 2023-2024)

Semester: VI		Hours/Wee	k: 5
Elective Course 4		Credits: 4	
DSEC 4	FORENSIC BIOTECHNOLOGY		
Course code-		Internal	External
23UBOE64		25	75

COURSE OUTCOMES

On completion of the course, the students will be able to

CO1: define the basic principles and scope of Forensic Biotechnology. [K1]

CO2: understand the techniques used in crime scene investigation. [K2]

CO3: describe the sample collection Forensic analysis techniques for identification of signature,body fluids, and DNA profiling. [K2]

CO4: explain the different types of Microscopy and molecular techniques used in case studies. [K3]

CO5: examine the DNA testing methods in identifying paternity and maternity. [K3]

UNIT-I

Definition and scope of Forensic Biotechnology, History and development, Forensic genetics, Forensic agriculture. (15 Hours)

UNIT-II

Crime scene investigation; collection, preservation, packing and forwarding of physical and trace evidence. Questioned documents – identification of handwriting, signature and detection of forgery.

(15 Hours)

UNIT-III

Serology - Fresh blood grouping and typing, stains of bloods. Identification of blood stains, collection and storage of allied body fluids (semen, saliva and blood). Case studies. (15 Hours)

UNIT-IV

PCR, RFLP, AFLP, Microscopy (Electron, Fluorescent) and Chromatography (Paper, TLC & HPLC) in forensic investigation. (15 Hours)

UNIT-V

DNA Profiling, Isolation of DNA from blood samples, DNA testing in cases of disputed paternity and maternity. (15 hours)

Reference Books

1. Jim Fraser, (2010). Forensic Science: A very short introduction, Oxford university press,.

2. William Goodwin, Adrian Linacre, SibteHadi, (2007). An introduction to Forensic Genetics. John Wiley & Sons Ltd.

3. Harralson H. and Miller S. (2017). Huber and Headrick's Handwriting Identification: Facts and Fundamentals, 2nd Edition. Boca Raton, CRC Press.

 Ghosal S. and Avasthi A.S. (2018). Fundamentals of Bioanalytical Techniques and Instrumentation, 2nd Edition. Delhi.

TEXT BOOKS

1. Nageshkumar G Rao, (2013) Textbook of Forensic Medicine & Toxicology, Jaypee, 2013.

2. K.S. Narayan reddy and O.P. Murty,(2017) The Essentials of Forensic Medicine & Toxicology, 35th Edition, Jaypee, Nanda, B.B. and Tiwari R. K. (2014). Forensic Science in India: A Vision for the Twenty First Century, (2nd edition), Select Publishers, New Delhi, ISBN: 9788190113526.

3. Barbara H. Stuart (2013). Forensic Analytical Techniques (Analytical Techniques in the Sciences (AnTs), (1st edition), UK, Wiley, ISBN: 978-0-470-68727-7.

4. C. Champod, C. Lennard, C. Margot, P. and Stoilovic (2015). Fingerprints and otherRidge Skin Impressions, (7th edition), Boca Raton, CRC Press, ISBN: 9781498728959.

Web Resources

- http://www.forensicsciencesimplified.org
- <u>www.nfstc.org</u>
- https://archive.org/details/FBI_Handbook_of_ForensicScienc
- <u>https://www.soinc.org/forensics-notes</u>

	I	201	PO2	I	PO3 PO4		PO5	PO6	PO7	
Course Code 23UBOE64	PSO 1.a	PSO 1.b	PSO 2	PSO 3.a	PSO 3.b	PSO 4.a	PSO 4.b	PSO 5	PSO 6	PSO 7
CO1	2	2	2	2	1	2	3	2	2	2
CO2	2	2	2	3	2	3	2	3	2	2
CO3	3	3	2	3	2	3	2	3	2	3
CO4	2	2	2	3	1	2	2	2	1	2
CO5	2	3	3	3	2	3	3	3	1	2

Strong (3)

Medium (2)

Low (1)

Dr.V.Jeyasimga

Head of the Department

Ms.K.Srinithi

Course Designer



(Belonging to Virudhunagar Hindu Nadars) An Autonomous Institution Affiliated to Madurai Kamaraj University, Madurai Reaccredited with 'A++' Grade (4th Cycle) by NAAC

VIRUDHUNAGAR

Quality Education with Wisdom and Values

B.Sc. BIOTECHNOLOGY (For those who joined in 2023-2024)

Semester: VI		Hours/Week:2 Credits:2			
SEC -7	VERMITECHNOLOGY				
Course code- 23UBOS61		Internal 25	External 75		

COURSE OUTCOMES

On completion of the course, the students will be able to

CO1: define the basic characteristics of earthworms in the field of vermitechnology to

identify their beneficial aspects in agriculture. [K1]

CO2: knowthe selection of earthworm species, different methods of vermicompost and its

parameters for crop improvement. [K1]

CO3: understand the small and large scale techniques of producing vermicompost in a successful

way [K2]

CO4: explain the prospects of vermiculture in order to produce vermiwash and vermicompost [K2]

CO5: apply their theoretical knowledge to become a successful entrepreneur [K3]

Unit – I

Earthworms – Introduction, Types, Collection and Preservation of earthworms - Types and basic characteristics of species suitable for vermicomposting; Role of earth worms in soil fertility, Biology of *Lampito maruitti.* (6 Hours)

Unit – II

Culturing techniques of earthworms and composting materials; Pot method; Wooden box method; Propagation; Factor affecting culturing of earthworm; Vermicomposting materials; Harvest and Storage of vermicompost – Characterization and Uses. (6 Hours)

Unit – III

Small scale techniques of Vermicomposting - Indoor dual bin method; Bed method; Pit method; Heap method; Expandable worm tower assembly method; Hanging basket method; Physical, chemical and biological properties of vermicompost. (6 Hours)

Unit – IV

Large scale techniques of Vermicomposting Outdoor dual bin; Raised cage; Dual pit; Commercial model; Trickling filter vermicomposting; Keep it simple and save plan. Flow sheet for vermi technology (6 Hours)

Unit – V

Vermiwash and Economics - Chemical composition of vermiwash; Techniques of vermiwash production: Advantages of Vermicomposting; Prospects of vermi-culture as self-employment venture.

(6 Hours)

Textbook

1. Mary violet Christy, A. (2014). Vermitechnology, 1st Edition. New Delhi: MJP Publishers.

References Books

- 1. Sultan Ahmed Ismail, (2009), The earthworm book, Other India Press edition
- Somani, L.L. (2008). Vermicomposting and vermiwash. Agrotech Publishing Academy, Udaipur.
- 3. Talashilkar and Dosani, (2005). Earthworm in Agriculture. Agrobios (India), Jodhpur.
- Ranganathan, L.S. (2006). Vermibiotechnology from soil health to human health Agrobios, India.

Course Code	Р	01	PO2	PO	03	PC)4	PO5	PO 6	PO7
23UBOS61	PSO 1.a	PSO 1.b	PSO 2	PSO 3.a	PSO 3.b	PSO 4.a	PSO 4.b	PSO 5	PSO 6	PSO 7
CO1	3	1	3	3	3	3	3	2	3	2
CO2	2	1	2	3	3	3	3	3	3	3
CO3	3	3	3	3	3	3	3	2	3	2
CO4	2	1	2	3	3	3	3	1	3	1
CO5	3	3	1	3	3	3	3	1	3	2

Strong (3)

Medium (2)

Low (1)

Dr.V.Jeyasimga Head of the Department Dr.S.Jeyaruby Course Designer